COVID-19 MONTHLY UPDATE : DECEMBER 2024





Eastern Mediterranean Region

Highlights

- In December 2023, a total of 2996 COVID-19 confirmed cases were reported from 4 Member States of the WHO Eastern Mediterranean Region (EMR). There was a decrease of 29% in overall reported confirmed cases compared to the previous month when it was 4227 confirmed cases. The highest number of confirmed cases was reported from Afghanistan followed by IR Iran and Morraco.
- During December 2023, a total of 63 COVID-19-related deaths were reported from 3 Member States in the Region with the Islamic Republic of Iran reporting the highest number of deaths followed by Afghanistan. There was an 53% decrease in reported deaths compared to the previous month when it was 134.
- Out of the 22 Member States in the Region, 4 reported updates on COVID-19 confirmed cases and associated deaths in December 2023.
- Since the start of the pandemic, a total of 23,409.370 confirmed COVID-19 cases including 351.865 related deaths at a case-fatality ratio (CFR) of 1.5% were reported from the Region.
- 21 countries have reported one or more new variants of concern (VOC) in the Region: Alpha in 21 countries. Beta in 18 countries, Gamma in 6 countries, Delta in 20 countries and Omicron in 21 countries.
- Vaccination continues across the Region. The total number of doses administered as of 30 December 2023 in the Region is 902,709,401 and the average coverage of fully vaccinated population in the Region is 51%. The United Arab Emirates (98%), Qatar (97%) and Kuwait (77%) has reported the highest number of completed primary series while Libya (18%), Syria (13%), and Yemen (3%) reported the lowest number of primary seies in the Region

Key figures, December



270,290



Confirmed 2996



Recovered 3721

2.10%

Cumulative key figures, 29 January 2020 to 31 December 2024



351 8865

23 406 934



Recovered 22 745 493



Tests/100 000 605 114



31 439

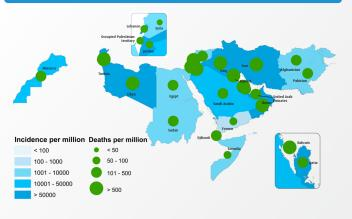


97.16%



1.50%

COVID-19 cases and deaths per million population in EMR, 29 January 2020 to 31 December 2024

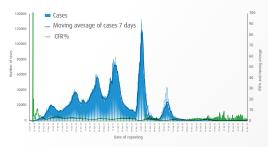


COVID-19 cases and deaths by EMR countries, 29 January 2020 to 31 December 2024

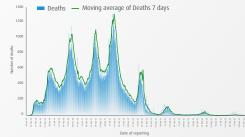
Countries	December		Cumulative figures			
	New cases	New deaths	Cases	Deaths	CFR%	Trend*
Afghanistan	1360	8	229 263	7965	3.5	+
Bahrain			696 614	1536	0.2	-
Djibouti			15 690	189	1	-
Egypt			516 023	24 830	4.8	-
Islamic Republic of Iran	1056	52	7 624 407	146 705	1.9	+
Iraq			2 465 545	25 375	1.0	-
Jordan			1 746 997	14 122	0.8	-
Kuwait	57	0	666 529	2570	0	†
Lebanon			1 239 904	10 947	0.9	-
Libya			507 269	6437	1	-
Morocco	523	3	1 277 746	16 297	1.3	†
Occupied Palestinian territory			703 228	5708	0.8	-
Oman			399 449	4628	1.2	-
Pakistan			1 580 631	30 656	1.9	-
Qatar			514 524	690	0.1	-
Saudi Arabia			841 469	9646	1.1	-
Somalia			27 334	1361	5	-
Sudan			63 993	5046	7.9	-
Syrian Arab Republic			57 423	3163	5.5	-
Tunisia			1 153 361	29 423	2.6	-
United Arab Emirates			1 067 030	2349	0.2	-
Yemen			11 945	2159	18.1	-
Total	2996	63	23 406 374	351 802	1.5	+
°trend refers to % changes in the cases compared to previous month						

*trend refers to % changes in the cases compared to previous month


Distribution of daily cases and CFR% in EMR. 29 January 2020 to 31 December 2024



Distribution of daily deaths in EMR. 29 January 2020 to 31 December 2024



Distribution of weekly COVID-19 tested in EMR, 29 January 2020 to December 2024



Distribution of COVID-19 cases by age and gender in EMR, 29 January 2020 to December 2024

