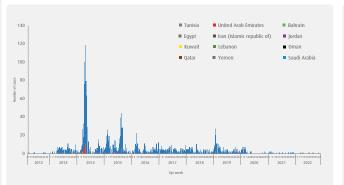
## **MERS SITUATION UPDATE** | NOVEMBER 2022



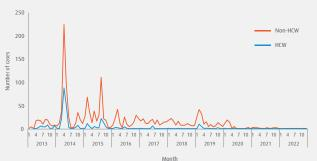
## Highlights

- From April 2012 till November 2022, a total of 2601 laboratory-confirmed cases of Middle East respiratory syndrome (MERS) were reported globally, with 935 associated deaths at a case-fatality ratio (CFR) of 36%. The majority of these cases were reported from Saudi Arabia, with 2194 cases and 854 related deaths (CFR: 39%).
- During the month of November 2022, one new case was reported.
- The demographic and epidemiological characteristics of reported cases do not show any significant differences when compared with the same corresponding period between 2016 and 2022.
- Among primary cases, 50–59 year-olds are at the highest risk for acquiring infection and among secondary cases the 30–39 year-olds are at the highest risk. Among both primary and secondary cases, CFR is higher within the age group of 70–79 years-olds.

**Fig. 1.** Distribution of MERS reported cases from Eastern Mediterranean Region by week of onset, June 2012 – November 2022



## **Fig. 4.** Cases of MERS in healthcare workers reported from Saudi Arabia, January 2013 – November 2022



## SUMMARY



 
 Table. 1. Number of MERS cases in the Easter Mediterranean Region by month and outcome in 2022
 Fig. 2. Community versus hospital acquired MERS cases in Eastern Mediterranean Region, January 2014 – November 2022

 2022
 Survived
 Died 0

 January
 0
 0

 February
 0
 0

 March
 1
 0

7



2018

2019

2020

**Table. 3.** Characteristics of MERS cases reported from SaudiArabia, June 2012 - November 2022

Type of case	2012	2013	2014	2015	2016	2017	2018	2019	2020	2021	2022	Grand Total
Primary	4	71	292	234	163	148	102	128	49	18	4	1213
Secondary	1	91	371	219	85	88	39	77	10	0	0	981
Grand Total	5	162	663	453	248	236	141	205	59	18	3	2194

 Table. 2. Epidemiological characteristics of MERS cases reported globally

 between June 2017 – November 2017 and June 2022 – November 2022

April May

lune

July

August

September October

Novemb

Total

Characteristic	June 17 - Nov 17	June 18 - Nov 18	June 19 - Nov 19	June 20 - Nov 20	June 21 - Nov 21	June 22 - Nov 22
Number	246	252	210	129	16	17
Median age in years	55	51	53	56	52	58
Gender (% male)	72	72	79	82	81	94
% of Primary Cases	73	60	57	80	88	100
% of Secondary cases	26	40	43	20	13	0
(%) of Unknown Contact History	1	0	0	0	0	0
% of HCW	11	18	10	9	13	0
% Fatal	33	29	30	31	44	29

Fig. 3. MERS cases per week of onset in Saudi Arabia, June 2012 – November 2022

2017

2015

2014

2016

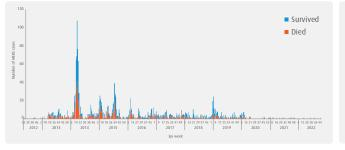
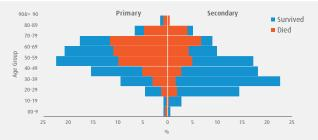


Fig. 5. Age and fatality distribution of primary and secondary cases of MERS reported from Saudi Arabia June 2012 – November 2022



The aim of this situation update is to provide the epidemiological status of MERS in the Region in order to aid better planning, coordination and response. The information in this document has been reported to WHO by Ministries of Health. For further information, contact: Iet 4 20-2:27256492, fax + 20-27265456 E-mail: emrgdspoutbreak@who Published by World Health Organization Regional Office for the Eastern Mediterranean Monazamet ES-bab El Alamia Str,Extension of Abdel Razak El Sanhouri Street P.O. Box 7608, Nasr City Cairo 11371, Egypt www.emmo.who.int © World Health Organization 2022