COVID-19 MONTHLY UPDATE | JULY 2022

4951-8 P



Hiahliahts

- In July 2022, a total of 647 779 COVID-19 cases were reported from the 22 countries of the Eastern Mediterranean Region (EMR). There was a significant increase in overall reported cases as compared to the previous month when it was 241 567. The highest number of cases was reported from Islamic Republic of Iran followed by Iraq and Tunisia.
- During July 2022, a total of 1604 related deaths were reported from the Region with Islamic Republic of Iran reporting the highest number of deaths followed by Tunisia and Moroco. Similarly a remarkable decrease in reported deaths compared to the previous month when it was 340 was observed.
- Most of the 22 countries in the Region reported an increase in COVID-19 cases and deaths during June as compared to May.
- Since the start of the pandemic, a total of 22 667 820 confirmed COVID-19 cases including 345 178 related deaths (CFR 1.5%) were reported from the 22 countries.
- 21 countries have reported one or more new variants of concern (VOC) in the Region: Alpha in 21 countries, Beta in 18 countries, Gamma in 6 countries, Delta in 20 countries and Omicron in 17 countries.
- Vaccination continues across the Region. The total number of doses administered so far in the 22 countries is 805 208 706.

COVID-19 cases and deaths by EMR countries. 29 January 2020 to 30 June 2022

Countries	July		Cumulative figures			- "
	New cases	New deaths	Cases	Deaths	CFR%	Trend*
Afghanistan	3316	28	185 930	7751	4.2	†
Bahrain	33 791	17	659 647	1509	0.2	+
Djibouti	-	-	15 690	189	1	-
Egypt	803	52	514 891	24 775	4.8	†
Islamic Republic of Iran	152 900	609	7 391 026	141 998	1.9	†
Iraq	96 136	74	2 444 798	25 315	1.0	†
Jordan	16 099	15	1 715 296	14 083	0.8	†
Kuwait	10 363	7	654 814	2562	0	+
Lebanon	61 672	66	1 173 871	10 532	0.9	†
Libya	2859	1	504 997	6431	1	†
Morocco	44 069	128	1 260 978	16 237	1.3	+
Occupied Palestinian territory	31 212	28	691 065	5688	0.8	†
Oman	5994	0	396 722	4628	1.2	†
Pakistan	18 768	93	1 555 247	30 488	2.0	†
Qatar	26 021	2	408 656	681	0.2	†
Saudi Arabia	14 486	43	809 672	9251	1.1	+
Somalia	217	0	27 020	1361	5	+
Sudan	395	6	63 091	4958	7.9	†
Syrian Arab Republic	381	0	56 308	3150	5.6	†
Tunisia	82 480	414	1 134 660	29 105	2.6	†
United Arab Emirates	45 764	19	991 564	2335	0.2	†
Yemen	53	2	11 877	2151	18.1	†
Total	647 779	1604	22 667 820	345 178	1.5	†

Key figures, July 2022









Recovered







Cumulative key figures, 29 January 2020 to 30 July 2022

AR/Million

30 443



Tests/

100 000

55 690

್ಲೌ 22 667 820



Deaths 345 178

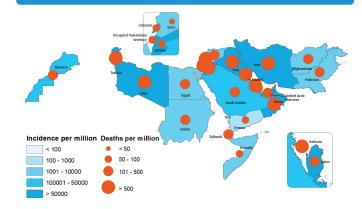




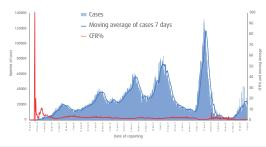
rate 96.6%



COVID-19 cases and deaths per million population in EMR, 29 January 2020 to 30 July 2022



Distribution of daily cases and CFR% in EMR, 29 January 2020 to 31 July 2022

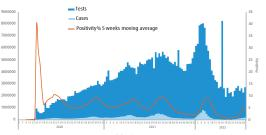


Distribution of daily deaths in EMR, 29 January 2020 to 30 July 2022

*trend refers to % changes in the cases compared to previous month



Distribution of weekly COVID-19 tested in EMR, 29 January 2020 to 30 July 2022



Distribution of COVID-19 cases by age and gender in EMR, 29 January 2020 to 30 July 2022

