MERS SITUATION UPDATE | OCTOBER 2021



Highlights

- No new cases of MERS were reported to WHO during the month of October 2021.
- At the end of October 2021, a total of 2578 laboratory-confirmed cases
 of Middle East respiratory syndrome (MERS), including 888 associated
 deaths were reported globally for a case-fatality ratio (CFR) of 34.4%.
 The majority of these cases were reported from Saudi Arabia, which had
 2178 cases including 810 related deaths (CFR 37.2%).
- The demographic and epidemiological characteristics of reported cases during the last 6 months, when compared to the same corresponding periods from 2016 to 2021, do not show any significant difference or change.
- The reported cases between June 2012 and October 2021 indicate that
 the age group 50–59 years continues to be at the highest risk for
 acquiring infection as primary cases. The age group 30–39 years is most
 at risk for as secondary cases. The number of deaths is higher in the age
 group 50–59 years as primary cases and 70–79 years as secondary
 cases.

SUMMARY



2578

Laboratory-confirmed cases reported since April 2012



12

Countries reported cases since April 2012 in the Eastern Mediterranean Region



888

Deaths reported since April 2012

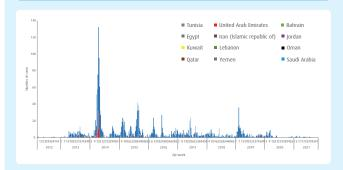


Countries reported cases globally

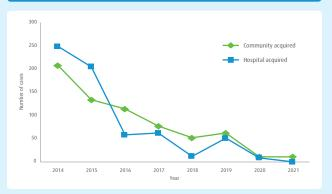
Epidemiological characteristics of MERS cases reported globally between May - October 2016 and May - October 2021

Characteristic	May - Oct 16	May - Oct 17	May - Oct 18	May - Oct 19	May - Oct 20	May - Oct 21	
Number	97	145	58	56	7	3	
Median age in years	52	48	54	55	71	65	
Gender (% male)	63	68	90	80	100	100	
% of Primary Cases	35	23	40	32	14	100	
% of Secondary cases	30	49	31	11	71	0	
(%) of Unknown Contact History	8	0	2	18	0	0	
% of HCW	23	27	2	7	14	0	
% Fatal	22	24	28	32	57	0	

Distribution of MERS reported cases from Eastern Mediterranean Region by week of onset, June 2012 – October 2021



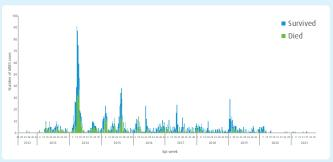
Community versus hospital acquired MERS cases in Eastern Mediterranean Region, January 2014 – October 2021



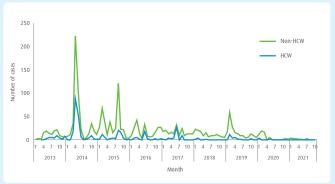
Characteristics of MERS cases reported from Saudi Arabia, June 2012 - October 2021

Type of case	2012	2013	2014	2015	2016	2017	2018	2019	2020	2021	Grand Total
Missing		1	15	102	103	68	52	56	7	2	406
Primary	3	36	164	52	75	70	54	57	11	7	529
Secondary	2	93	264	222	60	90	35	75	9		850
Unknown		28	219	78	11	5	1	16	33	2	393
Grand Total	5	158	662	454	249	233	142	204	60	11	2178

MERS cases per week of onset in Saudi Arabia, June 2012 – October 2021



Cases of MERS in healthcare workers reported from Saudi Arabia, January 2013 – October 2021



Age and fatality distribution of primary and secondary cases of MERS reported from Saudi Arabia June 2012 – October 2021

