# Child health and development

# Sudan

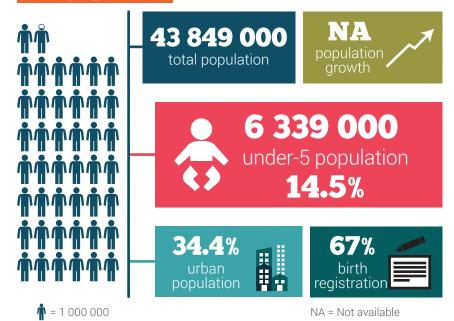
#### **COUNTRY BRIEF**

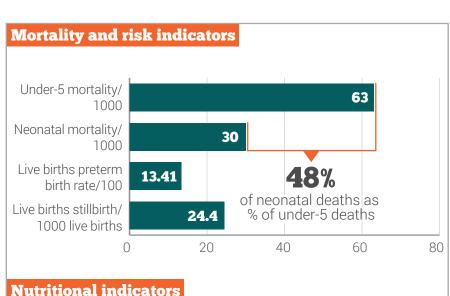
Child and Adolescent Health Unit **Department of Healthier Populations** 

### Trend in under-5 mortality and neonatal mortality 1990-2018 (per 1000 live births) 55% reduction in under-5 mortality 1990-2018 160 132 120 104 80 60 40 43 37 33 29 1990 2000 2010 2018 Under-5 mortality Neonatal mortality



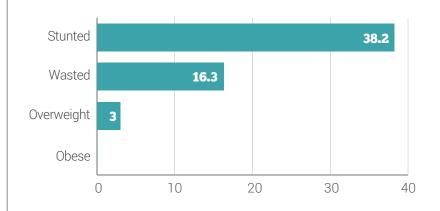
#### **Demographic data**



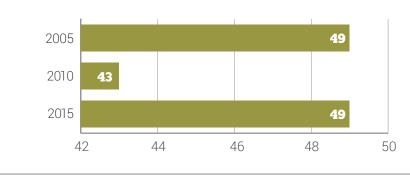


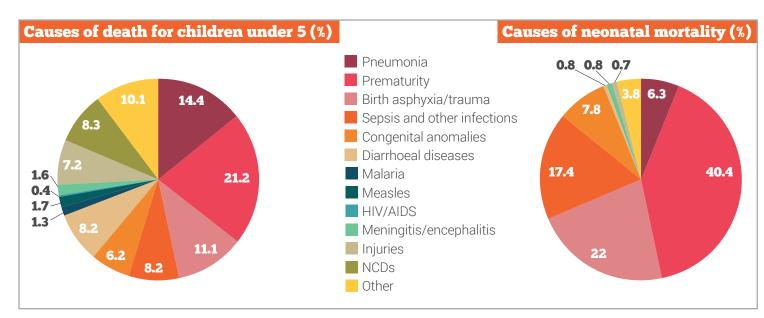
#### Nutritional mulcators

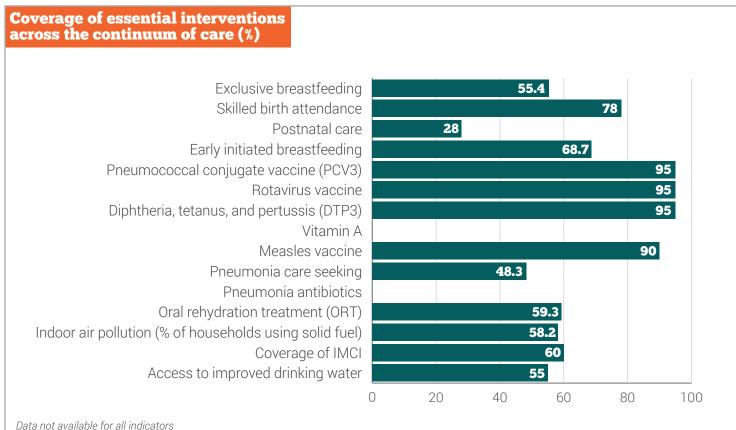
Percentage of children under 5 who are:

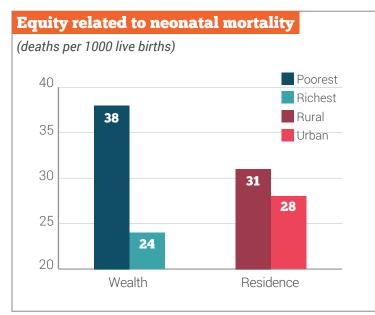


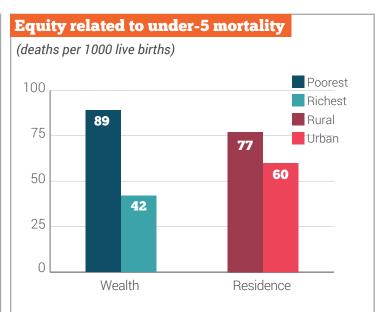
#### Young children at risk of poor development (%)

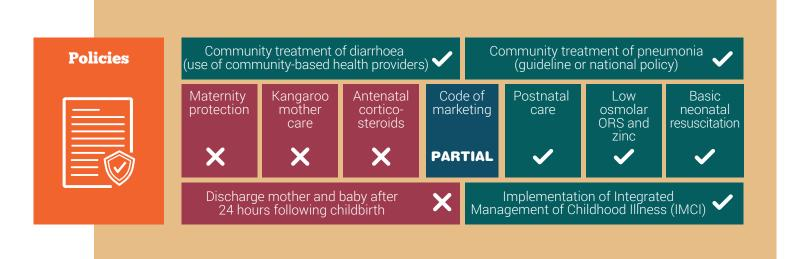














National policy/guideline to improve quality of care in health services addressing

Quality care standards and protocols for delivery of services developed for





Is the national HIS able to present data disaggregated by age?

# Live births

Stillbirths of newborr death

Newborn deaths of death among children under 5

**National HIS report on number or rates of** 

Cause of death among children

among children under 5

Deaths

N/A

**✓** 

Financing

Free access to health services in the public sector for







79.8% Out-of-pocket expenditure as % of total expenditure on health

**7.2%** General government expenditure on health as % of total expenditure

117.5 Gross domestic product (GDP) (current US\$ in billions)

Total expenditure on health, per capita (US\$ exchange rate)

2 **899** GDP, per capita (current US\$)

#### References

#### Demographic data

- World Population Prospects 2019 UN Population (https://population.un.org/wpp/DataQuery/).
- Framework for health information systems and core indicators for monitoring health situation and health system performance 2018.
  Cairo: WHO Regional Office for the Eastern Mediterranean; 2019.
- Global Database/Birth Registration Data 2017 UNICEF (https://data.unicef.org/topic/child-protection/birth-registration/).

#### **Child health and nutrition indicators**

- Framework for health information systems and core indicators for monitoring health situation and health system performance 2018.
  Cairo: WHO Regional Office for the Eastern Mediterranean; 2019.
- Strategy on nutrition for the Eastern Mediterranean Region 2020–2030. Cairo: WHO Regional Office for the Eastern Mediterranean; 2019.

#### **Mortality & risk indicators**

- Framework for health information systems and core indicators for monitoring health situation and health system performance 2018.
  Cairo: WHO Regional Office for the Eastern Mediterranean; 2019.
- WHO global preterm birth estimates 2014 (ptb.srhr.org).
- WHO Global Health Observatory Data Repository 2015 (https://apps.who.int/gho/data/view.main.GSWCAH06v).
- Strategy on nutrition for the Eastern Mediterranean Region 2020–2030. Cairo: WHO Regional Office for the Eastern Mediterranean; 2019.

#### Causes of death (%)

 WHO Global Health Observatory Data Repository -2017 (http://apps.who.int/gho/data/viewmain.ghe1002015 -CH13?lang=en).

## Young children at risk of poor development/lifetime cost of growth deficit in early childhood

- Thrive Country Profiles - Nurturing Care 2019 (https://nurturing-care.org/resources/country-profiles/).

#### **Policies**

- Reproductive, Maternal, Newborn, Child and Adolescent Health Policy Survey 2018. Geneva: WHO; 2018.

- Ratifications of C183 Maternity Protection Convention, 2000 (No. 183) (https://www.ilo.org/dyn/normlex/en/f?p=NORMLEX-PUB:11300:0::NO:11300:P11300\_INSTRUMENT\_ID:312328:NO).
- Marketing of Breast-milk Substitutes: National Implementation of the International Code, status report 2018 (https://apps.who.in-t/iris/bitstream/hadle/10665/272649/ 9789241565592-eng.pd-f?sequence=1&isAllowed=y).
- Maternal and newborn, child and adolescent health policy indicators (https://www.who.int/test/forms/mncah/).

### Coverage of essential interventions across the continuum of care (%)

- Framework for health information systems and core indicators for monitoring health situation and health system performance 2018.
  Cairo: WHO Regional Office for the Eastern Mediterranean; 2019.
- Demographic and household survey and multiple indicator cluster survey data extracted from UNICEF Maternal & Newborn Health Coverage Database 2018 (https://data.unicef.org/topic/maternal-health/newborn-care/).
- Infant and Young Child Feeding (https://data.unicef.org/topic/nutrition/infant-and-young-child-feeding/#data).
- WHO-UNICEF estimates of RotaC coverage (http://apps.who.in-t/immunization\_monitoring/globalsummary/timeseries/ tswucoveragerotac.html).
- Global Health Observatory data repository (apps.who.int/gho/data/view.main.1600?lang=en).

#### **Equity**

- Equest- UNICEF (http://www.equist.info/).

# Quality of care/health information system/financial protection policies

- Reproductive, Maternal, Newborn, Child, and Adolescent Health Policy Survey 2018. Geneva: WHO; 2018.

#### Financing

- The World Bank DataBank (https://databank.worldbank.org/data/source/world-development-indicators).
- Framework for health information systems and core indicators for monitoring health situation and health system performance 2018.
  Cairo: WHO Regional Office for the Eastern Mediterranean; 2019.

