

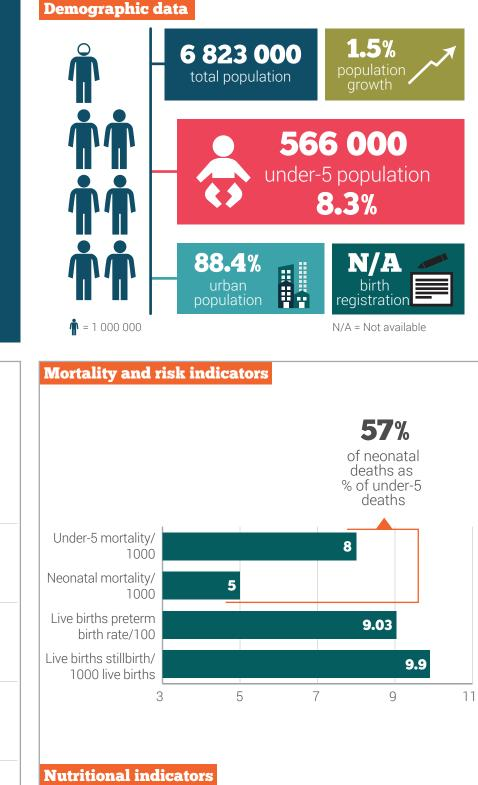
Lebanon

COUNTRY BRIEF

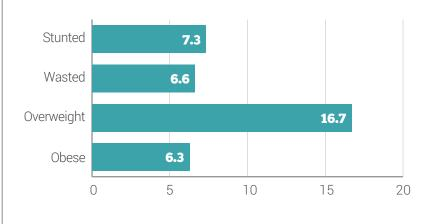
Child and Adolescent Health Unit **Department of Healthier Populations**

Trend in under-5 mortality and

neonatal mortality 1990-2018



Percentage of children under 5 who are:



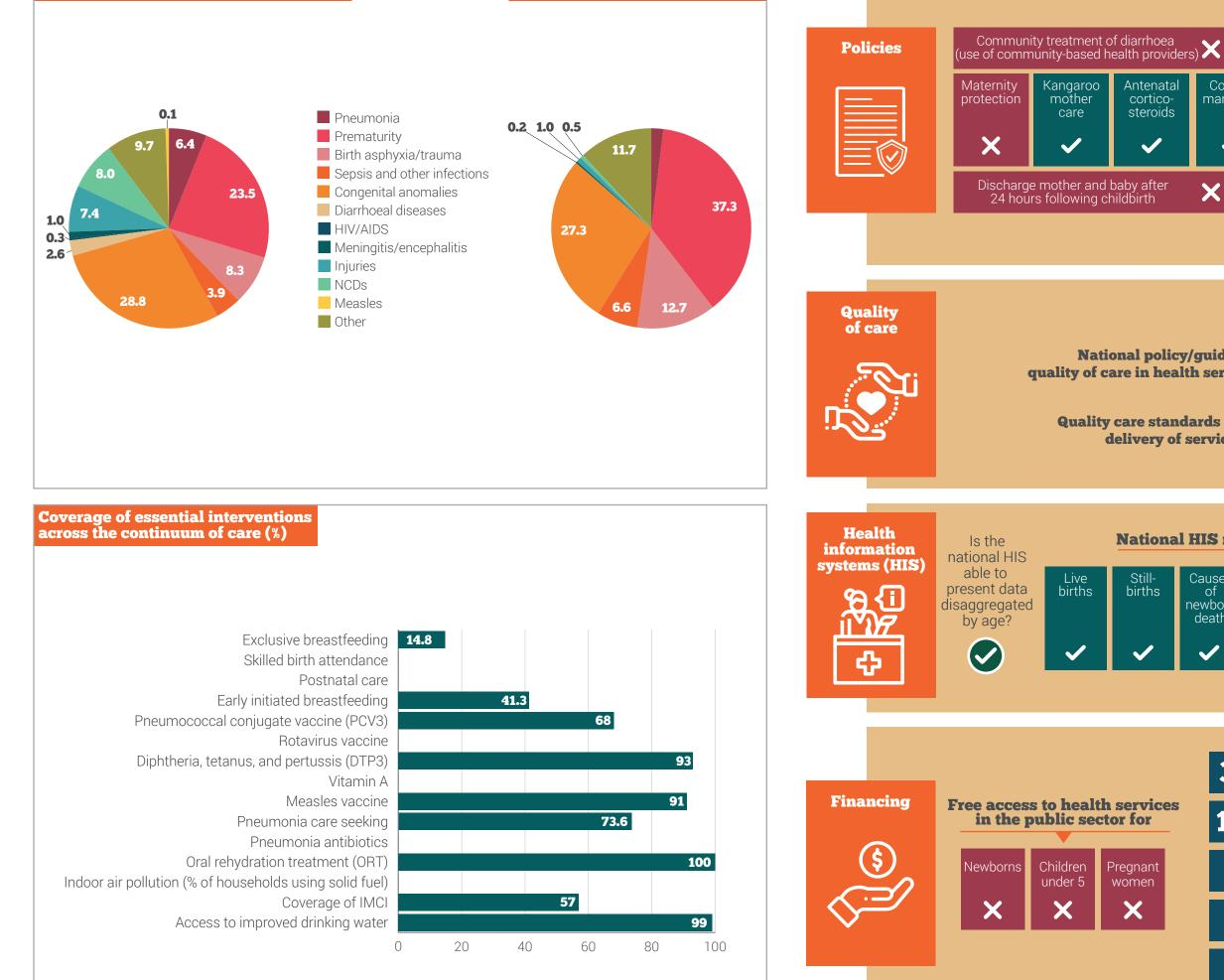
(per 1000 live births) 78% reduction in under-5 mortality 1990-2018 40 32 30 20 20 20 12 10 10 6 0 1990 2000 2010 2018 Under-5 mortality Neonatal mortality

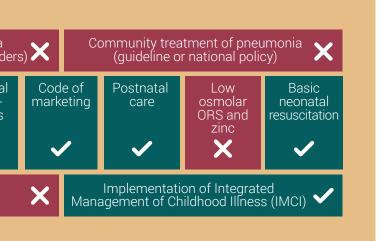


REGIONAL OFFICE FOR THE Eastern Mediterranean



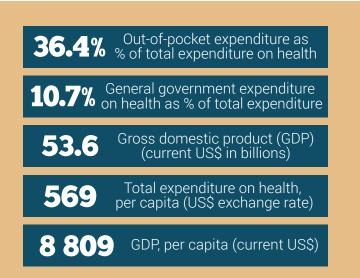
Causes of neonatal mortality (%)











References

Demographic data

- World Population Prospects 2019 UN Population (https://population.un.org/wpp/DataQuery/).
- Framework for health information systems and core indicators for monitoring health situation and health system performance 2018. Cairo: WHO Regional Office for the Eastern Mediterranean; 2019.
- Global Database/Birth Registration Data 2017 UNICEF (https://data.unicef.org/topic/child-protection/birth-registration/).

Child health and nutrition indicators

- Framework for health information systems and core indicators for monitoring health situation and health system performance 2018. Cairo: WHO Regional Office for the Eastern Mediterranean; 2019.
- Strategy on nutrition for the Eastern Mediterranean Region 2020–2030. Cairo: WHO Regional Office for the Eastern Mediterranean; 2019.

Mortality & risk indicators

- Framework for health information systems and core indicators for monitoring health situation and health system performance 2018. Cairo: WHO Regional Office for the Eastern Mediterranean; 2019.
- WHO global preterm birth estimates 2014 (ptb.srhr.org).
- WHO Global Health Observatory Data Repository 2015 (https://apps.who.int/gho/data/view.main.GSWCAH06v).
- Strategy on nutrition for the Eastern Mediterranean Region 2020–2030. Cairo: WHO Regional Office for the Eastern Mediterranean; 2019.

Causes of death (%)

- WHO Global Health Observatory Data Repository -2017 (http://apps.who.int/gho/data/viewmain.ghe1002015 -CH13?lang=en).

Young children at risk of poor development/lifetime cost of growth deficit in early childhood

- Thrive Country Profiles - Nurturing Care 2019 (https://nurturingcare.org/resources/country-profiles/).

Policies

- Reproductive, Maternal, Newborn, Child and Adolescent Health Policy Survey 2018. Geneva: WHO; 2018.

- Ratifications of C183 Maternity Protection Convention, 2000 (No. 183) (https://www.ilo.org/dyn/normlex/en/f?p=NORMLEX-PUB:11300:0::NO:11300:P11300_INSTRUMENT_ID:312328:NO).
- Marketing of Breast-milk Substitutes: National Implementation of the International Code, status report 2018 (https://apps.who.in-t/iris/bitstream/hadle/10665/272649/ 9789241565592-eng.pd-f?sequence=1&isAllowed=y).
- Maternal and newborn, child and adolescent health policy indicators (https://www.who.int/test/forms/mncah/).

Coverage of essential interventions across the continuum of care (%)

- Framework for health information systems and core indicators for monitoring health situation and health system performance 2018. Cairo: WHO Regional Office for the Eastern Mediterranean; 2019.
- Demographic and household survey and multiple indicator cluster survey data extracted from UNICEF Maternal & Newborn Health Coverage Database 2018 (https://data.unicef.org/topic/maternal-health/newborn-care/).
- Infant and Young Child Feeding (https://data.unicef.org/topic/nutrition/infant-and-young-child-feeding/#data).
- WHO-UNICEF estimates of RotaC coverage (http://apps.who.int/immunization_monitoring/globalsummary/timeseries/ tswucoveragerotac.html).
- Global Health Observatory data repository (apps.who.int/gho/data/view.main.1600?lang=en).

Equity

- Equest-UNICEF (http://www.equist.info/).

Quality of care/health information system/financial protection policies

Reproductive, Maternal, Newborn, Child, and Adolescent Health Policy Survey 2018. Geneva: WHO; 2018.

Financing

- The World Bank DataBank (https://databank.worldbank.org/data/-source/world-development-indicators).
- Framework for health information systems and core indicators for monitoring health situation and health system performance 2018. Cairo: WHO Regional Office for the Eastern Mediterranean; 2019.



© World Health Organization 2020 Some rights reserved. This work is available under the Creative Commons Attribution-NonCommercialShareAlike 3.0 IGO licence (CC BY-NC-SA 3.0 IGO; https://creativecommons.org/licenses/ by-nc-sa/3.0/igo). Lebanon child health and development country brief WHO-EM/CAH/214/E