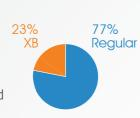




## Trauma

35,214

Total number of trauma consultations supported



### **Outreach Services**

56 Rolled out mobile medical teams/clinics



## **Attacks**



8

Attacks on health Care



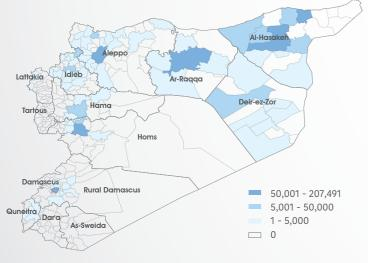
Health

workers killed

Health workers injured

3

## Number of treatment courses provided at sub-district level



1,141,461

Treatment courses provided (drug treatment for one disease, one medical procedure such as dressing, dialysis)



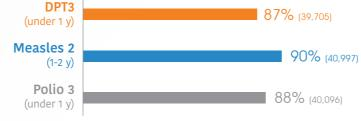
# **Primary Health Care**

439,540

Outpatient consultations provided



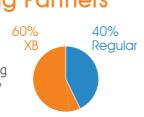




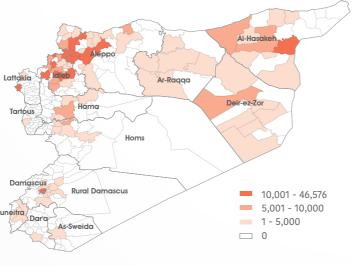
## **Implementing Partners**

48

NGOs as implementing partners supported by WHO



### Number of medical procedures supported at sub-district level



521,693

Medical procedures (outpatient consultations, trauma consultations, mental health consultations, physical rehabilitation sessions, vaginal deliveries, caesarian sections, cases referred for treatment)



### Mental Health

45,282\*

Mental health consultations supported



73%

Regular

## **EWARS/EWARN**

1,675

Registered sentinel sites

1,554

Sentinel sites submitting weekly surveillance reports



87% Of sentinel sites submitting weekly surveillance reports (Completeness)



### Healthcare providers trained

Total of healthcare providers trained



# **Operations Support and Logistic** through all modalities

(within Syria and XB)

## Total WHO deliveries across Syria

146.9

Total weight (tons) of all delivered health supplies



68

Total number of regular deliveries across the country including IA (through XL and XB)



## **Funding**

140,914,950

(Funding requested (WoS

76,858,029

Funding received by WHO (WoS)

## HeRAMS\*\*

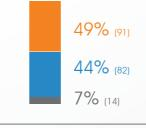
187 Hospitals

2,098 Fixed PHCCs

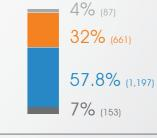
# **Functionality status**



Level of damage







\*\* HeRAMS data is based on Q2 2019

<sup>\*</sup> Data from Damascus hub is for NGOs and public facilities