## WHO SUMMARY OF KEY INDICATORS - WHO SYRIA\*



#### Trauma

26,992

Truma cases suported \*\*



#### **Immunization**

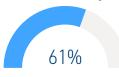
DPT3 (under 1 y)



29,803

0% 100%

Measles 2 (1-2 y)



29,280

0% 100%

Polio 3 (under 1 y)



28,858



#### **Nutrition**

25

Stabilization centres are treating patients with severe acute malnutrition (SAM)

177

Patients with SAM with medical complications receiving treatment

827

Nutrition surveillance centres

111,698

Children under 5 screened



#### **Mental Health**

12,376

Mental health and psychosocial support interventions provided by NGOs

578

Health facilities and community centres providing MHPSS services

1,470

Schools providing MHPSS services Alerts



# **Integrated Management of Childhood Illness (IMCI)**

253

Working health centers in IMCI

13,224

IMCI services



### New borne care at home (NCH)

70

989

Health villages working in NCH

Home visits

28

Referred mothers and new born to specialized care



## **Neonatal resuscitation (NR):**

41

6,253

Hospitals working in NR

New born

319

Referred new born to specialized care

<sup>\*</sup>The data in this infographic are for WHO's hub in Damascus only

<sup>\*\*</sup>Based on public hospital received support from WHO

#### WHO SUMMARY OF KEY INDICATORS - WHO SYRIA

**July 2020** 



DoH

Public PHC facilities/DoH received medical equipment and supplies directly by WHO

25

Rolled out DoH/SARC mobile medical teams/clinics



#### **Health Information**

118

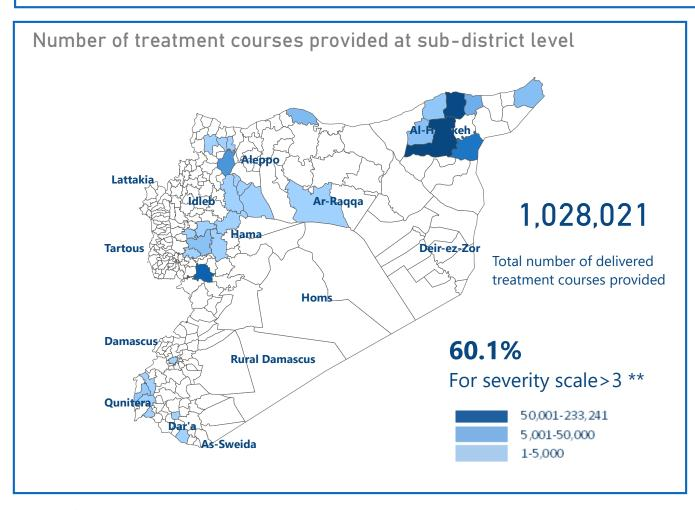
Field visits (assessments, supervision, monitoring and evaluation)

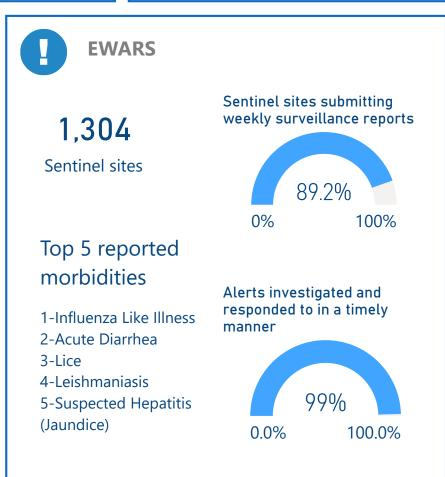



#### **Secondary Health care**

30

Hospitals supported directly by WHO with medical equipment and supplies\*







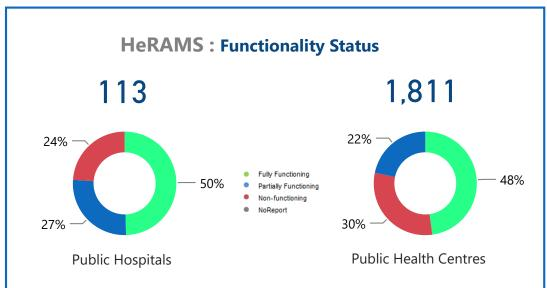
\*Other undefined hospitals are supported indirectly throughout MoH and MoHE at central level

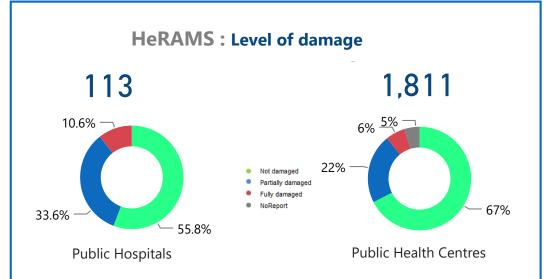
<sup>\*\*</sup> Data source: Severity scale January 2020

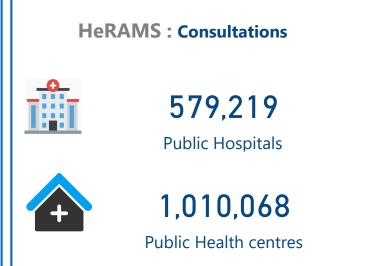




### WHO SUMMARY OF KEY INDICATORS - WHO SYRIA









## **Operations Support and logistic**

91

Total number of regular deliveries across the country including IA convoys

109

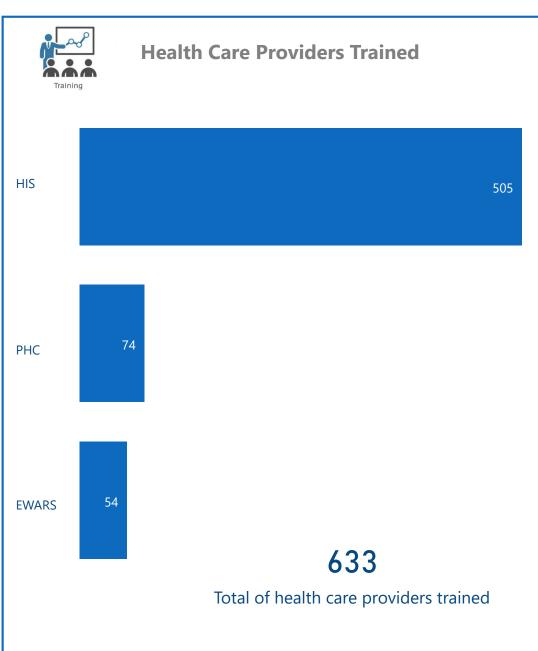
Total weight (tons) of regular deliveries across the country including IA convoys

Total regular deliveries across the country		
	Total weight (tons) of supplies delivered 109	
91	13	23
Total number of regular deliveries	Medicines	Equipment
1,020,889	62	11
Total number of treatment courses delivered	Kits	Non-medical supplies (WASH, Nutriton, and others)



## WHO SUMMARY OF KEY INDICATORS - WHO SYRIA

**July 2020** 





## N GO

#### **National NGOs Coordination**



17
National NGOs as implementing partners



29,530
PHC outpatient consultations provided by WHO partners



IDP camps/ settlements covered by WHO partners



Supported PHC centres by WHO implementing partners



7,134

Treatment courses provided by national NGOs



People with disabilities assisted by WHO partners

89



Mobile medical teams rolled out



Patients referred for specialized treatment

167



Beneficiaries from resilience activities (Quarterly)



Static medical points supported



Trauma cases supported by WHO partners



Beneficiaries of raising awareness activities (Quarterly)

The boundaries and names shown and the designations used on this map do not imply the expression of any opinion whatsoever on the part of the World Health Organization concerning the legal status of any country, territory, city or area or of its authorities, or concerning the delimitation of its frontiers or boundaries. Dotted and dashed lines on maps represent approximate border lines for which there may not yet be full agreement

Data source: WHO programs, 4Ws Map production: Health Information Management Unit, Country office, Syrian Arab Republic