WHO SUMMARY OF KEY INDICATORS - NORTH-EAST SYRIA*



Trauma

289

Truma cases suported **



Immunization

DPT3 (under 1 y)



12,659



100%

14,929

Polio 3 (under 1 y)



14,597



Nutrition

Stabilization centres are treating patients with severe acute malnutrition (SAM)

Patients with SAM with medical complications receiving treatment

33

Nutrition surveillance centres

3,555

Children under 5 screened



Mental Health

10,193

Mental health and psychosocial support interventions provided by NGOs

39

Health facilities and community centres providing MHPSS services

104

Schools providing MHPSS services Alerts



Integrated Management of Childhood Illness (IMCI)

18

Working health centers in IMCI

669

IMCI services



Mew borne care at home (NCH)

Health villages working in NCH

Home visits

Referred mothers and new born to specialized care

Neonatal resuscitation (NR):

347

Hospitals working in NR

New born

16

Referred new born to specialized care

^{*}The data in this infographic are for WHO's hub in Damascus only

^{**}Based on public hospital received support from WHO

WHO SUMMARY OF KEY INDICATORS - NORTH-EAST SYRIA

June 2020



Primary Health Care

DoH

Public PHC facilities/DoH received medical equipment and supplies directly by WHO

10

Rolled out DoH/SARC mobile medical teams/clinics



Health Information

13

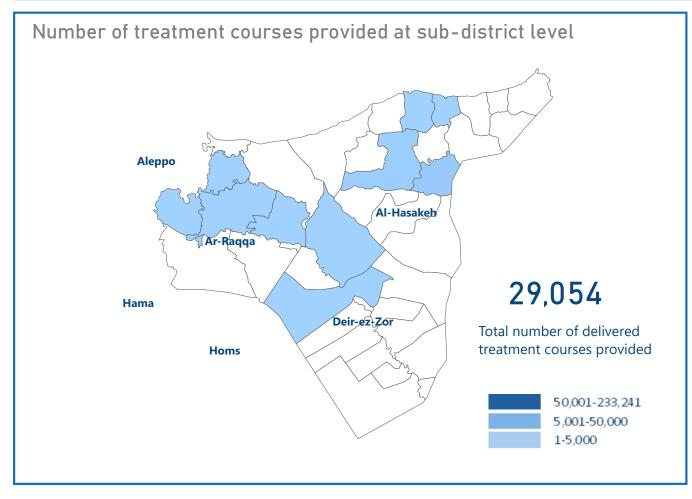
Field visits (assessments, supervision, monitoring and evaluation)

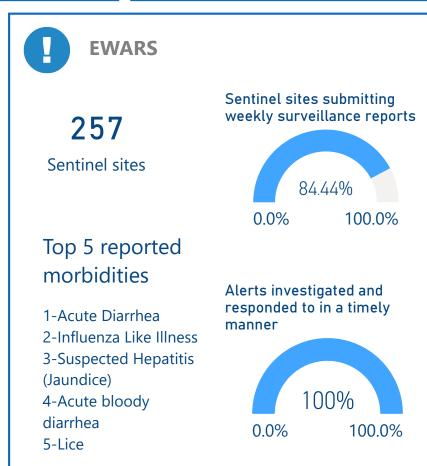


Secondary Health care

5

Hospitals supported directly by WHO with medical equipment and supplies*







Attacks on Health care

2

Number of Attacks

0

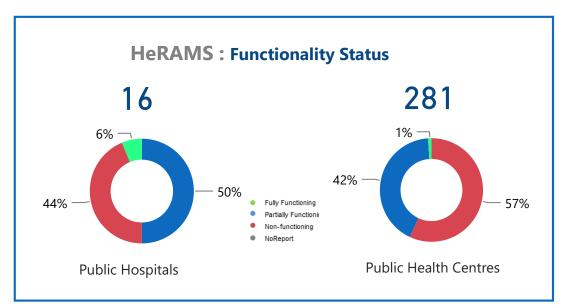
Health workers killed

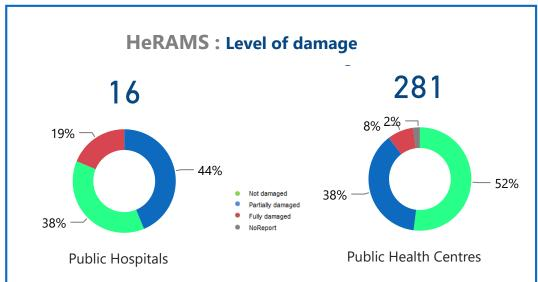
Health workers Injured

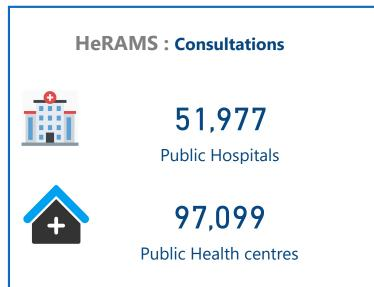
^{*}Other undefined hospitals are supported indirectly throughout MoH and MoHE at central level

WHO SUMMARY OF KEY INDICATORS - NORTH-EAST SYRIA

June 2020









Operations Support and logistic

14

Total number of regular deliveries across the country including IA convoys

22

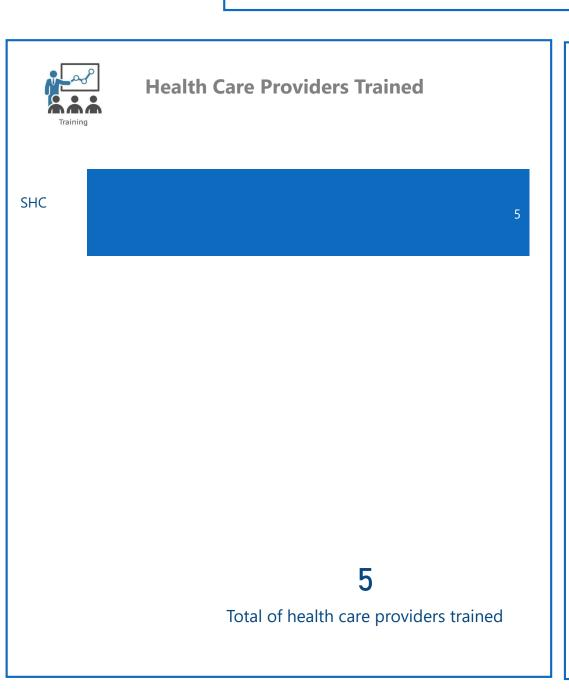
Total weight (tons) of regular deliveries across the country including IA convoys

	Total weight (tons) of supplies delivered	
14	2	11
Total number of regular deliveries	Medicines	Equipment
11,654	8	2
Total number of treatment courses delivered	Kits	Non-medical supplies (WASH, Nutriton, and others)



WHO SUMMARY OF KEY INDICATORS - NORTH-EAST SYRIA

June 2020





National NGOs Coordination



National NGOs as implementing partners



19,597
PHC outpatient consultations provided by WHO partners



IDP camps/ settlements covered by WHO partners



Supported PHC centres by WHO implementing partners



17,400
Treatment courses provided by national NGOs



People with disabilities assisted by WHO partners



Mobile medical teams rolled out



Patients referred for specialized treatment

50



Beneficiaries from resilience activities (Quarterly)



8
Static medical points supported



Trauma cases supported by WHO partners



Beneficiaries of raising awareness activities (Quarterly)

The boundaries and names shown and the designations used on this map do not imply the expression of any opinion whatsoever on the part of the World Health Organization concerning the legal status of any country, territory, city or area or of its authorities, or concerning the delimitation of its frontiers or boundaries. Dotted and dashed lines on maps represent approximate border lines for which there may not yet be full agreement

Data source: WHO programs, 4Ws Map production: Health Information Management Unit, Country office, Syrian Arab Republic