## WHO SUMMARY OF KEY INDICATORS - NORTH-EAST SYRIA\*



#### Trauma

2,729

Truma cases suported \*\*



#### **Immunization**

DPT3 (under 1 y)



10,787

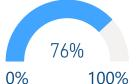
Measles 2 (1-2 y)



9,041

100%

Polio 3 (under 1 y)



8,989



#### **Nutrition**

Stabilization centres are treating patients with severe acute malnutrition (SAM)

31

Patients with SAM with medical complications receiving treatment

33

Nutrition surveillance centres

2,343

Children under 5 screened



#### **Mental Health**

10,717

Mental health and psychosocial support interventions provided by NGOs

39

Health facilities and community centres providing MHPSS services

104

Schools providing MHPSS services Alerts



## **Integrated Management of Childhood** Illness (IMCI)

Working health centers in IMCI

819

IMCI services



## New borne care at home (NCH)

404

Health villages working in NCH

Home visits

Referred mothers and new born to specialized care



# **Neonatal resuscitation (NR):**

616

Hospitals working in NR

New born

43

Referred new born to specialized care

<sup>\*</sup>The data in this infographic are for WHO's hub in Damascus only

<sup>\*\*</sup>Based on public hospital received support from WHO

### WHO SUMMARY OF KEY INDICATORS - NORTH-EAST SYRIA



## **Primary Health Care**

DoH

Public PHC facilities/DoH received medical equipment and supplies directly by WHO

10

Rolled out DoH/SARC mobile medical teams/clinics



#### **Health Information**

24

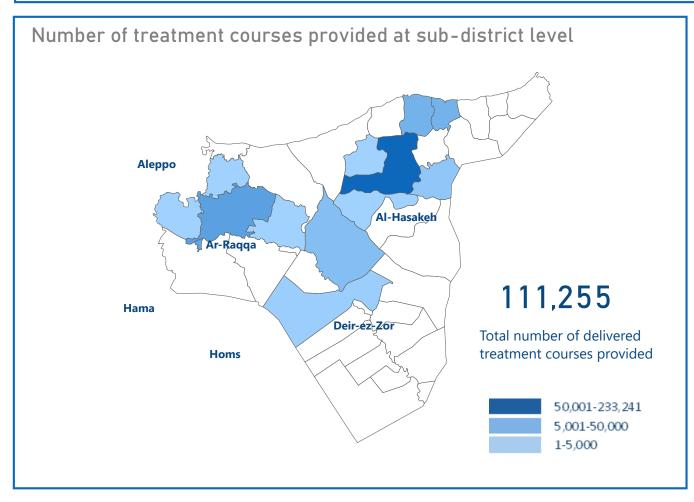
Field visits (assessments, supervision, monitoring and evaluation)

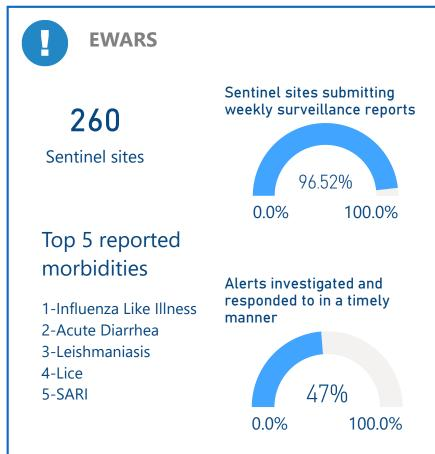


### **Secondary Health care**

25

Hospitals supported directly by WHO with medical equipment and supplies\*



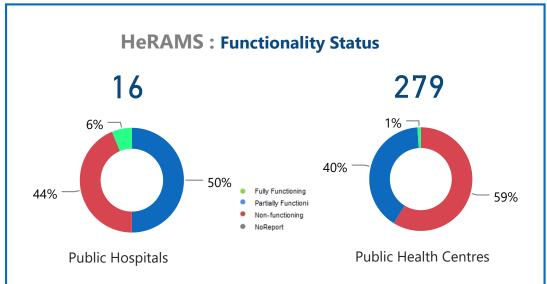


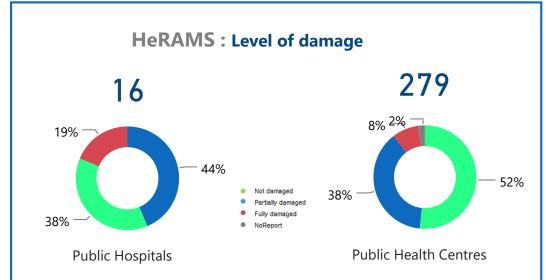


<sup>\*</sup>Other undefined hospitals are supported indirectly throughout MoH and MoHE at central level

## WHO SUMMARY OF KEY INDICATORS - NORTH-EAST SYRIA

**March 2020** 









## **Operations Support and logistic**

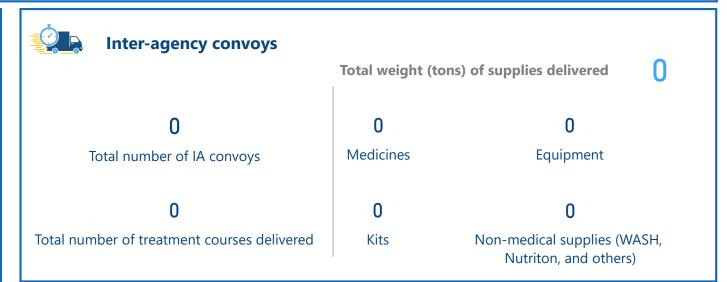
51

Total number of regular deliveries across the country including IA convoys

26

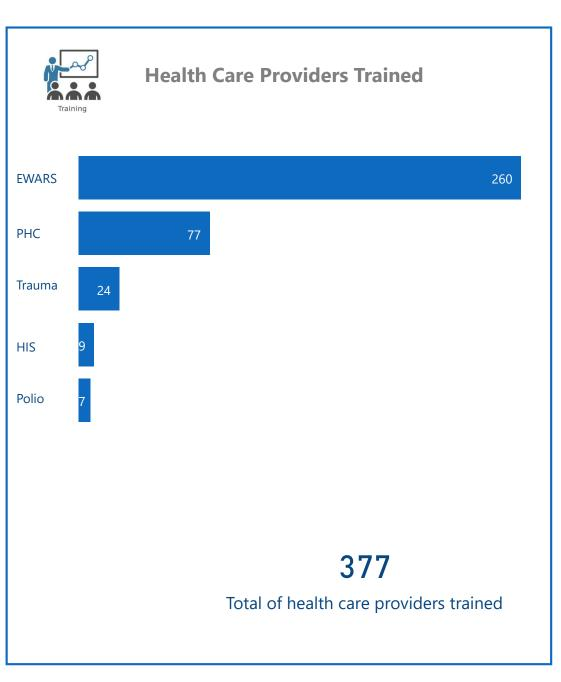
Total weight (tons) of regular deliveries across the country including IA convoys

Total regular deliveries across the	_	ons) of supplies delivered 26
51	20	2
Total number of regular deliveries	Medicines	Equipment
73,096	2	2
Total number of treatment courses delivered	Kits	Non-medical supplies (WASH, Nutriton, and others)



### WHO SUMMARY OF KEY INDICATORS - NORTH-EAST SYRIA

**March 2020** 





#### **National NGOs Coordination**



National NGOs as implementing partners



PHC outpatient consultations provided by WHO partners

49,649



IDP camps/ settlements covered by WHO partners



Supported PHC centres by WHO implementing partners



38,159
Treatment courses provided by national NGOs



People with disabilities assisted by WHO partners



Mobile medical teams rolled out



**551**Patients referred for specialized treatment



Beneficiaries from resilience activities (Quarterly)



10 Static medical points supported



437
Trauma cases supported by WHO partners



Beneficiaries of raising awareness activities (Quarterly)

The boundaries and names shown and the designations used on this map do not imply the expression of any opinion whatsoever on the part of the World Health Organization concerning the legal status of any country, territory, city or area or of its authorities, or concerning the delimitation of its frontiers or boundaries. Dotted and dashed lines on maps represent approximate border lines for which there may not yet be full agreement

Data source: WHO programs, 4Ws Map production: Health Information Management Unit, Country office, Syrian Arab Republic