WHO SUMMARY OF KEY INDICATORS - SYRIA*

May 2019





Trauma

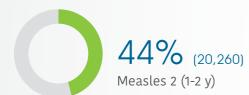
64,562

Trauma cases supported**



Immunization (coverage rate)







Attacks



Attacks







Primary Health Care



Public PHC facilities/DoH received medical equipment and supplies directly by WHO



Health Information

122

Field visits

(assessments, supervision, monitoring and evaluation)



Secondary Health Care

28

24

175

755

Nutrition

Hospitals supported directly by WHO with medical equipment and supplies***

Stabilization centres are treating patients with severe acute malnutrition

(SAM) with medical complications

Patients with SAM with medical

Nutrition surveillance centres

complications receiving treatment

Mental Health

7,792

Mental health and psychosocial support interventions provided by NGOs

481

Health facilities and community centres providing MHPSS services

620

Schools providing MHPSS services



EWARS

1,317 Sentinel sites



84%

Sentinel sites submitting weekly surveillance reports



97%

Alerts investigated and responded to in a timely

Top 5 reported morbidities

- 1. influenza-like illnesses
- 2. Acute Diarrhoea
- 3. Leishmaniasis
- 4. Lice 5. Scabies
- Number of treatment courses provided at sub-district level

Aleppo Al-Hasakeh 40,276 158,656 Lattakia Idleb Ar-Ragga 2,981 130,192 Deir-ez-Zor Hama **Tartous** 38,880 52,667 543,250 **Homs** Total number of delivered treatment courses provided Damaseus 37.5% 102,678 **Rural Damascus** For severity scale>3 ***** 12,320 Quneitra Dar'a 50,001 - 102,678 4,600 5,001 - 50,000 As-Sweida 1 - 5,000 □ 0





Health workers killed or injured

- Children under 5 screened

- * The data in this infographic are for WHO's hub in Damascus only
- ** Based on public hospital received support from WHO
- *** Other undefined hospitals are supported indirectly throughout MoH and MoHE at central level
- **** Percentage of mhGAP previously-trained health professionals, 2014 till now, who received follow-up and/or on-the-job trainings

HeRAMS

Functionality status 0.2% (3) 23% (26) 31.1% (563) ,81 51% (57) 46.7% (847) Public Health Public Fully Functioning Hospitals Centres Partially Functioning Non-Functioning 22% (399) No Report

Operations Support and Logistic



Total deliveries across the country including IA convoy

88

Total number of regular deliveries across the country including IA convoy

142.2

Total weight (tons) of regular deliveries across the country including IA convoy

Inter-agency

convoys

Total number of IA convoys

National NGO coordination



National NGOs as implementing partners



62,890 PHC outpatient consultations provided by WHO partners



4 Supported PHC centres by WHO implementing

partners



38,980 Treatment courses provided by national NGOs



30 Mobile medical teams rolled out



Patients referred for specialized treatment



8 Static medical points supported



836 Trauma cases supported by WHO partners

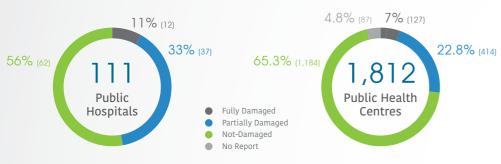


IDP camps/ settlements covered by WHO partners



2,183 People with disabilities assisted by WHO partners

Level of damage



Consultations

Public Hospitals 666,333 Public PHC centres

1,038,586

Total regular deliveries across the country

88

85

6

Total number of regular deliveries

543,250

Total number of treatment courses delivered

Total weight (tons)

Medicines

Equipment

and others)

Non-medical supplies

(WASH, Nutriton,

Total weight (tons) of supplies delivered of supplies delivered

delivered

Total number of

treatment courses

Medicines



Kits



Equipment

Non-medical supplies (WASH, Nutriton, and others)

All deliveries under IA convoys



WASH

Points tested for drinking water quality

 Drinking water reported points tested and found to be of sub-standard quality

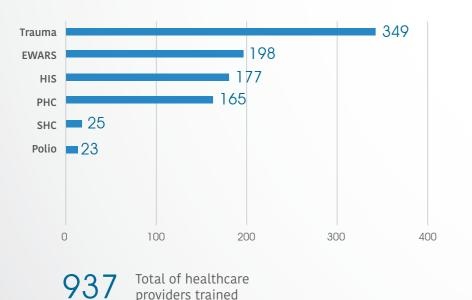
IDP camps



Uncontrolled sources



Health care providers trained



142.2 ALL regular deliveries