WHO SUMMARY OF KEY INDICATORS - NORTH-EAST SYRIA*

July 2019





Trauma

6,640

Trauma cases supported**



Immunization (coverage rate)







Attacks



Attacks



Health workers killed or injured



Primary Health Care

2 (DoH)

Public PHC facilities/DoH received medical equipment and supplies directly by WHO



Health Information

Field visits (assessments, supervision, monitoring and evaluation)



Secondary Health Care

Hospitals supported directly by WHO with medical equipment and supplies***



Mental Health

12,624

Mental health and psychosocial support interventions provided by NGOs

Health facilities and community centres providing MHPSS services



EWARS

253

Sentinel sites



65% Sentinel sites submitting weekly surveillance reports



Alerts investigated and responded to in a timely

Top 5 reported morbidities

- 1. Acute Diarrhoea
- 2. influenza-like illnesses
- 3. Typhoid
- 4. Brucellosis
- 5. Chicken Pox

Nutrition



Stabilization centres are treating



28

Patients with SAM with medical complications receiving treatment



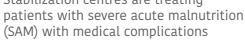
32



Children under 5 screened









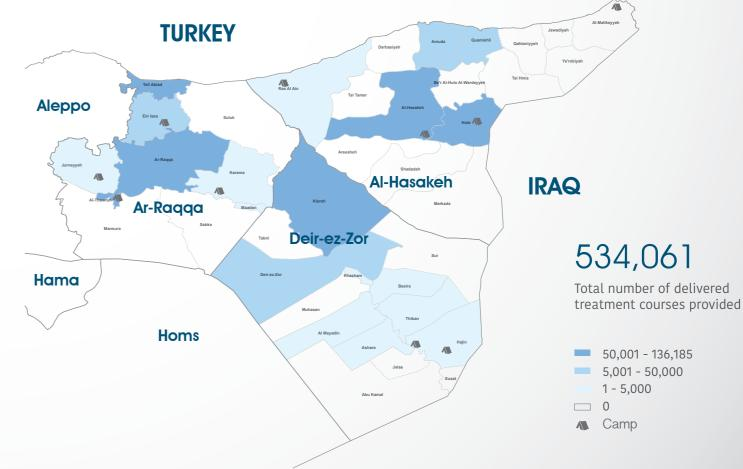
Nutrition surveillance centres



3,739

- * The data in this infographic are for WHO's hub in Damascus only
- ** Based on public hospital received support from WHO
- *** Other undefined hospitals are supported indirectly throughout MoH and MoHE at central level

Number of treatment courses provided at sub-district level



HeRAMS

Functionality status 1.4% (4) 61.6% (172) 6 36.9% (103) Public Health Public Hospitals Fully Functioning Centres Partially Functioning Non-Functioning No Report

Operations Support and Logistic



Total deliveries across the country including IA convoy

43

43

deliveries

Total number of regular deliveries across the country including IA convoy

Total regular

the country

deliveries across

100

Total weight (tons) of regular deliveries across the country including IA convoy

Inter-agency

convoys

Total number of IA convoys

National NGO coordination



National NGOs as implementing partners



39,462 PHC outpatient consultations provided



Supported PHC centres by WHO implementing



28,603

by WHO partners

Treatment courses provided by national NGOs



partners

Mobile medical teams rolled out



61

Patients referred for specialized treatment



Static medical points



Trauma cases supported by WHO partners



supported

IDP camps/ settlements covered by WHO partners



5 People with disabilities

assisted by WHO partners

WASH

Points tested for drinking water quality

 Drinking water reported points tested and found to be of sub-standard quality

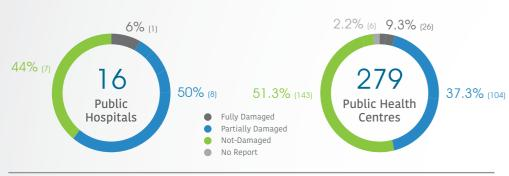
IDP camps



Uncontrolled sources

0/0

Level of damage

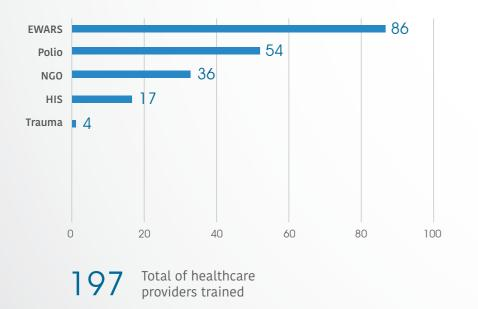


Consultations

Public Hospitals 70,666 Public PHC centres

99,111

Health care providers trained



Total weight (tons) of supplies delivered

33 Medicines

Total number of regular

505,458

courses delivered

Total number of treatment

39

Equipment

Non-medical supplies (WASH, Nutriton, and others)

ALL regular 100.21

Medicines

Total weight (tons)

of supplies delivered

Kits

Total number of

delivered

treatment courses

Equipment

Non-medical supplies (WASH, Nutriton, and others)

All deliveries under IA convoys