WEEKLY AWD/CHOLERA SITUATION REPORT - SOMALIA

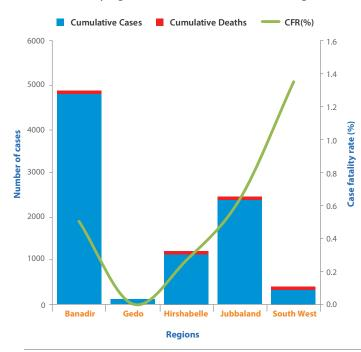
Epidemiological Week 34 (19 to 25 August 2019)



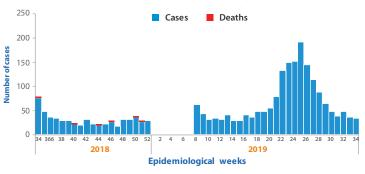
Highlights

- During week 3434,a total of 34 new cases and no deaths were reported from 9 districts of Banadir region and no cholera cases were reported from other regions
- Since December 2017, a total of 8613 cumulative cases including 46 deaths (CFR 0.5%) were reported from 3 states of Somalia (Hirshabelle, Jubbaland and South West state) and Banadir region
- Since December 2017 a cumulative attack rate of 197 person per 100,000 population was reported with Kismayo (Jubbaland) and Daynile (Banadir) the most affected.
- The overall case Fatality Rate (CFR 0.5%) was reported with Daynile, Waberi, Karan and Kurtunwarey exceeding the WHO's threshold of <1%
- Of the 790 stool samples tested since December 2017, a total of 153 samples were tested positive for Vibrio cholerae serotype.

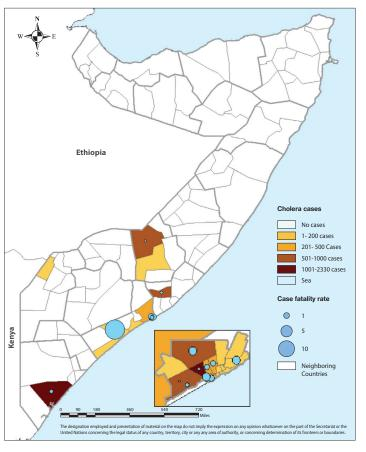
Cholera cases of by region of Somalia, December 2017 to August 2019



Trends of suspected cholera cases and deaths in Somalia from week 34/2018 to week 34/2019



Distribution of cholera cases from December 2017 to week 34/2019



Summary statistics

34 new cases of Cholera were reported during week 34, of which 15 (41%) are children below 5 years

8,613 cumulative cases were reported since December 2017 of which **5,228** are children below **5** years **4,132** cases were amongst females



9,613 Cumulative **46** deaths were reported since December 2017

Suspected cholera cases, deaths, case fatality rates and attack rates by district (December 2017 to August 25 2019)

district (December 2017 to August 25 2019)						
State/region	Districts	Cumulative cases	Population	Cumulative Deaths	CFR (%)	Attack Rate
Banadir	Abdilaziz	16	47,332	0	0.0	34
	Bondere	19	109,840	0	0.0	17
	Darkenley	754	163,855	1	0.1	460
	Daynile	855	93,977	11	1.3	910
	HamarJabja	250	95,296	2	0.8	262
	HamarWeine	65	100,088	0	0.0	65
	Hawlwadag	193	118,585	1	0.5	163
	Heliwaa	43	131,341	0	0.0	33
	Hodan	1037	251,045	2	0.2	413
	Kahda	69	112,130	0	0.0	62
	Karaan	85	253,106	1	1.2	34
	Madina	891	173,573	3	0.3	513
	Shangani	17	43,775	0	0.0	39
	Shibis	16	172,842	0	0.0	9
	Waberi	167	100,540	2	1.2	166
	Warta nabada	203	128,159	1	0.5	158
	Yaqshid	92	314,160	0	0.0	29
Hirshabelle	Beletweyne	522	222,251	1	0.2	235
	Bulo barde	43	95,403	0	0.0	45
	Jowhar	558	291,189	2	0.4	192
Jubaland	Belet hawa	94	108,876	0	0.0	86
	Kismayo	2,330	139,585	15	0.6	1669
South West	Afgoye	153	263,633	0	0.0	58
	Brava	14	111,433	0	0.0	13
	Kurtunwarey	31	211,924	4	12.9	15
	Merka	96	511,031	0	0.0	19
Total		8,613	4,364,969	46	0.5	197

^{*} Case fatality rate >1% has been highlighted as red * Banadir is not classified as a state