## **WEEKLY AWD/CHOLERA SITUATION REPORT - SOMALIA**

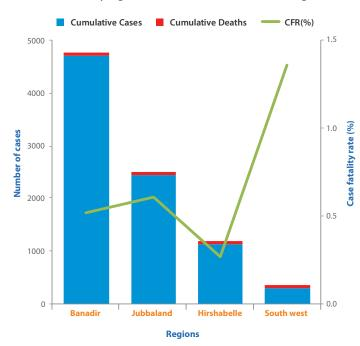
Epidemiological Week 32 (5 to 11 August 2019)



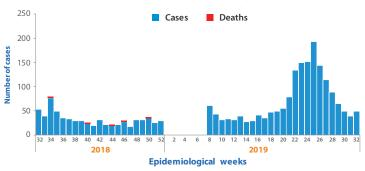
### **Highlights**

- During week 32, a total of 49 new cases and no deaths were reported from 9 districts of Banadir region and no cholera cases were reported from other regions
- Since December 2017, a total of 8,542 cumulative cases including 46 deaths (CFR 0.5%) were reported from 3 states of Somalia (Hirshabelle, Jubbaland and South West state) and Banadir region
- Since December 2017 a cumulative attack rate of 196 person per 100,000 population was reported with Kismayo (Jubbaland) and Daynile (Banadir) the most affected.
- The overall case Fatality Rate (CFR 0.5%) was reported with Daynile, Waberi, Karan and Kurtunwarey exceeding the WHO's threshold of <1%</li>
- Of the 790 stool samples tested since December 2017, a total of 153 samples were tested positive for Vibrio cholerae serotype.

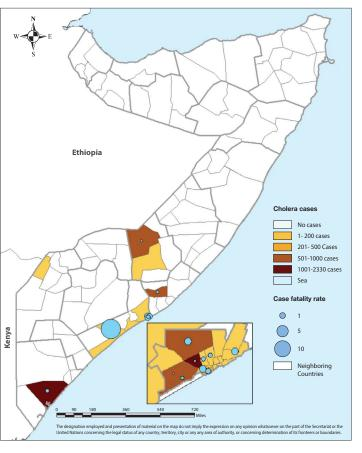
#### Cholera cases of by region of Somalia, December 2017 to August 2019



## Trends of suspected cholera cases and deaths in Somalia from week 32/2018 to week 32/2019



#### Distribution of cholera cases from December 2017 to week 32/2019



### **Summary statistics**

49 new cases of Cholera were reported during week 32, of which 30 (61%) are children below 5 years

**8,542** cumulative cases were reported since December 2017 of which **5,220** are children below **5** years **4,095** cases were amongst females



**8,542** Cumulative **46** deaths were reported since December 2017

# Suspected cholera cases, deaths, case fatality rates and attack rates by district (December 2017 to August 11 2019)

district (December 2017 to August 11 2015)						
State/region	Districts	Cumulative cases	Population	Cumulative Deaths	CFR (%)	Attack Rate
Banadir	Abdilaziz	16	47,332	0	0.0	34
	Bondere	18	109,840	0	0.0	16
	Darkenley	748	163,855	1	0.1	457
	Daynile	845	93,977	11	1.3	899
	HamarJabja	245	95,296	2	0.8	257
	HamarWeine	65	100,088	0	0.0	65
	Hawlwadag	190	118,585	1	0.5	160
	Heliwaa	43	131,341	0	0.0	33
	Hodan	1017	251,045	2	0.2	405
	Kahda	65	112,130	0	0.0	58
	Karaan	84	253,106	1	1.2	33
	Madina	876	173,573	3	0.3	505
	Shangani	17	43,775	0	0.0	39
	Shibis	16	172,842	0	0.0	9
	Waberi	167	100,540	2	1.2	166
	Warta nabada	198	128,159	1	0.5	154
	Yaqshid	91	314,160	0	0.0	29
Hirshabelle	Beletweyne	522	222,251	1	0.2	235
	Bulo barde	43	95,403	0	0.0	45
	Jowhar	558	291,189	2	0.4	192
Jubaland	Belet hawa	94	108,876	0	0.0	86
	Kismayo	2,330	139,585	15	0.6	1669
South West	Afgoye	153	263,633	0	0.0	58
	Brava	14	111,433	0	0.0	13
	Kurtunwarey	31	211,924	4	12.9	15
	Merka	96	511,031	0	0.0	19
Total		8,542	4,364,969	46	0.5	196

<sup>\*</sup> Case fatality rate >1% has been highlighted as red \* Banadir is not classified as a state