# **WEEKLY AWD/CHOLERA SITUATION REPORT - SOMALIA**

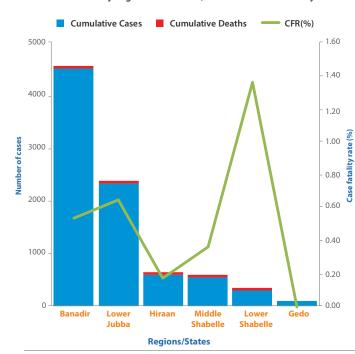
Epidemiological Week 28 (8th to 14th-July 2019)



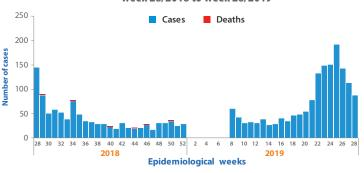
## **Highlights**

- During week 28, 89 new cases and no deaths were reported from 14 districts of Banadir region and one district of Gedo regions
- Since December 2017, a total of 8,341 cumulative cases including 46 deaths (CFR 0.6%) were reported from 3 states of Somalia (Hirshabelle, Jubbaland and SouthWest state) and Banadir region
- Since December 2017 a cumulative attack rate of 191 person per 100,000 population was reported with Kismayo (Jubbaland) and Daynile (Banadir) the most affected.
- The overall case Fatality Rate (CFR 0.6%) was reported with Daynile, Waberi, Karan and Kurtunwarey exceeding the WHO's threshold of <1%
- Of the 714 stool samples tested since December 2017, a total of 147 samples were tested positive for Vibrio cholerae serotype.

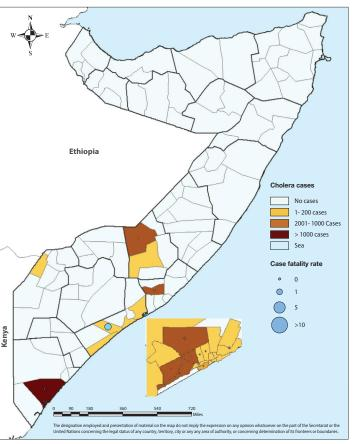
#### Cholera cases of by region of Somalia, December 2017 to July 2019



### Trends of cholera cases and deaths in Somalia from week 28/2018 to week 28/2019



#### Distribution of cholera cases from December 2017 to week 28/2019



### **Summary statistics**

**89** new cases of Cholera were reported during week 28, of which 64 (71.9%) are children below 5 years



**8,341** cumulative cases were reported since December 2017 of which **5,136** (**61.6%**) are children below **5** years 3,994 (47.9%) cases were amongst females



**8,341** Cumulative **46** deaths were reported since December 2017

Suspected cholera cases, deaths, case fatality rates and attack rates by district (December 2017 to July 14 2019)

State/region	Districts	Cumulative cases	Population	Cumulative Deaths	CFR (%)	Attack Rate
Banadir	Darkenley	700	163,855	1	0.1	427
	Daynile	820	93,977	11	1.3	873
	HamarJabja	241	95,296	2	0.8	253
	Hawlwadag	186	118,585	1	0.5	157
	Hodan	973	251,045	2	0.2	388
	Bondere	16	109,840	0	0.0	15
	Karaan	81	253,106	1	1.2	32
	Kahda	57	112,130	0	0.0	51
	Madina	836	173,573	3	0.4	482
	Waberi	160	100,540	2	1.3	159
	Shibis	16	172,842	0	0.0	9
	Shangani	17	43,775	0	0.0	39
	Abdilaziz	15	47,332	0	0.0	32
	HamarWeine	63	100,088	0	0.0	63
	Heliwaa	42	131,341	0	0.0	32
	Warta nabada	190	128,159	1	0.5	148
	Yaqshid	87	314,160	0	0.0	28
Hirshabelle	Beletweyne	522	222,251	1	0.2	235
	Bulo barde	43	95,403	0	0.0	45
	Jowhar	558	291,189	2	0.4	192
Jubaland	Belet hawa	94	108,876	0	0.0	86
	Kismayo	2,330	139,585	15	0.6	1669
South West	Afgoye	153	263,633	0	0.0	58
	Brava	14	111,433	0	0.0	13
	Kurtunwarey	31	211,924	4	12.9	15
	Merka	96	511,031	0	0.0	19
Total		8,341	4,364,969	46	0.6	191

<sup>\*</sup> Case fatality rate >1% has been highlighted as red \* Banadir is not classified as a state