WEEKLY AWD/CHOLERA SITUATION REPORT - SOMALIA

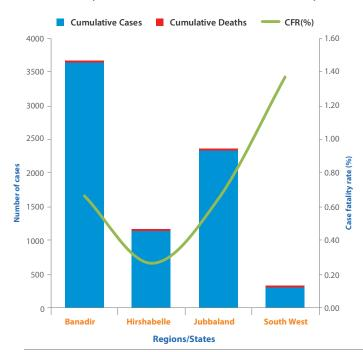
Epidemiological Week 21 (20 -26-May 2019)



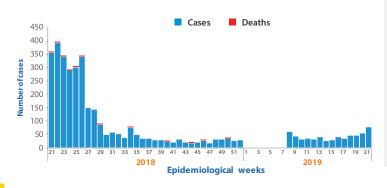
Highlights

- During week 22, 78 new cases and no deaths were reported from 13 districts of Banadir region. No cholera cases were reported from other regions
- Since December 2017, a total of 7,368 cumulative cases including 46 deaths (CFR 0.6%) were reported from 3 states of Somalia (Hirshabelle, Jubbaland and South West state) and Banadir region
- During weeks 1 -7, there were no cholera cases reported from Banadir region because the Cholera Treatment Centre (CTC) was closed. The CTC in Banadir Hospital was re-opened in week 8 of 2019
- Since December 2017 a cumulative attack rate of 178 person per 100,000 population was reported with Kismayo (Jubbaland) and Daynile (Banadir) the most affected.
- The overall case Fatality Rate (CFR 0.6%) was reported ---Daynile, Waberi, Karan and Kurtunwarey exceeding the WHO's threshold of <1%
- Of the 168 stool samples tested since December 2017, a total of 12 samples were tested positive for Vibrio cholerae serotype Ogawa

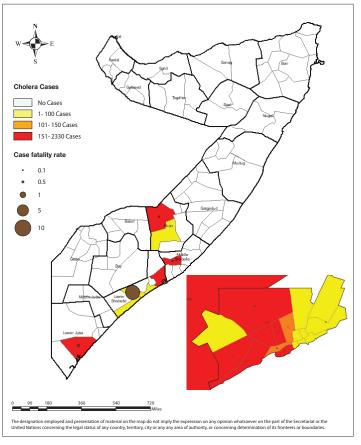
Cholera cases by state in Somalia, December 2017 to 26th May 2019



Trends of cholera cases in Somalia from week 21/2018 to week 21/2019



Distribution of cholera cases from December 2017 to week 20/2019



Summary statistics

78 new cases of Cholera were reported, of which 55 (71%) are children below 5 years



7,368 cumulative cases were reported since December 2017, of which **4,576** (**62.1%**) are children below **5**

years 3,920 (53.2%) cases were amongst females



46 cumulative deaths were reported since December 2017 (CFR 0.6%)

Suspected cholera cases, attack rate, deaths and case fatality rate by district (December 2017 to May 26th 2019)

Region	Districts	Cumulative cases	Population	Cumulative Deaths	CFR (%)	Attack Rate
Banadir	Darkenley	560	163,855	1	0.2	342
	Daynile	661	93,977	11	1.7	703
	Hamar Jabja	216	95,296	2	0.9	227
	Hawlwadag	162	118,585	1	0.6	137
	Hodan	784	251,045	2	0.3	312
	Bondere	8	109,840	0	0.0	7
	Karaan	71	253,106	1	1.4	28
	Kahda	18	112,130	0	0.0	12
	Madina	637	173,573	3	0.5	367
	Waberi	143	100,540	2	1.4	142
	Shibis	15	172,842	0	0.0	9
	Shingani	24	43,775	0	0.0	55
	Abdilaziz	9	47,332	0	0.0	19
	HamarWeine	60	100,088	0	0.0	60
	Heliwaa	35	131,341	0	0.0	27
	Warta nabada	148	128,159	1	0.7	115
	Yaqshid	70	314,160	0	0.0	22
Hirshabelle	Beletweyne	522	222,251	1	0.2	235
	Bulo barde	43	95,403	0	0.0	45
	Jowhar	558	291,189	2	0.4	192
Jubaland	Kismayo	2,330	139,585	15	0.6	1669
South West	Afgoye	153	263,633	0	0.0	58
	Brava	14	111,433	0	0.0	13
	Kurtunwarey	31	211,924	4	12.9	15
	Merka	96	511,031	0	0.0	19
Total		7,368	4,143,963	46	0.6	178

^{*} Case fatality rate > 1% has been highlighted as red