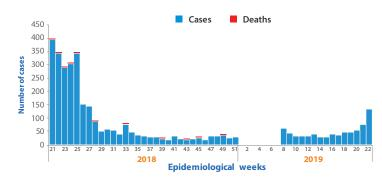
WEEKLY AWD/CHOLERA SITUATION REPORT - SOMALIA Epidemiological Week 22 (27 May -2-June 2019)



Highlights

- During week 22, 133 new cases and no deaths were reported from 13 districts of Banadir region. No cholera cases were reported from other regions
- Since December 2017, a total of 7,501 cumulative cases including 46 deaths (CFR 0.6%) were reported from 3 states of Somalia (Hirshabelle, Jubbaland and South West state) and Banadir region
- During weeks 1 -7, there were no cholera cases reported from Banadir region because the Cholera Treatment Centre (CTC) was closed. The CTC in Banadir Hospital was re-opened in week 8 of 2019
- Since December 2017 a cumulative attack rate of 181 person per 100,000 population was reported with Kismayo (Jubbaland) and Daynile (Banadir) the most affected.
- The overall case Fatality Rate (CFR 0.6%) was reported with Daynile, Waberi, Karan and Kurtunwarey exceeding the WHO's threshold of <1%
- Of the 184 stool samples tested since December 2017, a total of 14 samples were tested positive for Vibrio cholerae serotype Ogawa



Trends of cholera cases in Somalia from week 22 2018 to week 22 2019

Distribution of cholera cases from December 2017 to week 22/2019

Cholera Cases No Cases 1-222 Cases 223-810 Cases 811-2330 Case Case fatality rate 0 1 0.5 The designation employed and presentation of material on the map do not imply the expression on any opinion whatsoever on the part of the Secretariat or th ing the legal status of any country, territory, city or any any area of authority, or co cerning determination of its from

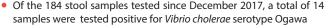
Summary statistics

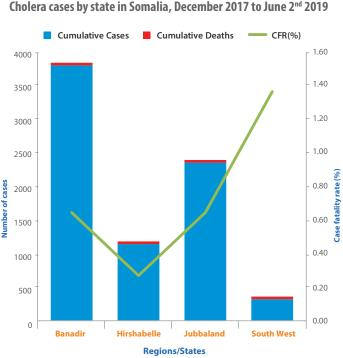
133 new cases of Cholera were reported during week 22, of which 102 (77%) are children below 5 years 7,501 cumulative cases were reported since December 2017 of which **4853 (64.7%)** are children below **5** dododa years 3,495 (46.6%) cases were amongst females 46 cumulative deaths were reported since December 2017

Suspected cholera cases, attack rate, deaths and case fatality rate by district (December 2017 to June 2nd 2019)

| Region | Districts | Cumulative cases | Population | Cumulative Deaths | CFR (%) | Attack Rate |
|-------------|--------------|---------------------|------------|----------------------|---------|----------------|
| Banadir | Darkenley | 578 | 163,855 | 1 | 0.2 | 353 |
| | Daynile | 688 | 93,977 | 11 | 1.6 | 732 |
| | HamarJabja | 222 | 95,296 | 2 | 0.9 | 233 |
| | Hawlwadag | 166 | 118,585 | 1 | 0.6 | 140 |
| | Hodan | 810 | 251,045 | 2 | 0.2 | 323 |
| | Bondere | 10 | 109,840 | 0 | 0.0 | 9 |
| | Karaan | 76 | 253,106 | 1 | 1.3 | 30 |
| | Kahda | 22 | 112,130 | 0 | 0.0 | 20 |
| | Madina | 666 | 173,573 | 3 | 0.5 | 384 |
| | Waberi | 143 | 100,540 | 2 | 1.4 | 142 |
| | Shibis | 15 | 172,842 | 0 | 0.0 | 9 |
| | Shingani | 24 | 43,775 | 0 | 0.0 | 55 |
| | Abdilaziz | 11 | 47,332 | 0 | 0.0 | 23 |
| | HamarWeine | 60 | 100,088 | 0 | 0.0 | 60 |
| | Heliwaa | 36 | 131,341 | 0 | 0.0 | 27 |
| | Warta nabada | 155 | 128,159 | 1 | 0.6 | 121 |
| | Yaqshid | 72 | 314,160 | 0 | 0.0 | 23 |
| Hirshabelle | Beletweyne | 522 | 222,251 | 1 | 0.2 | 235 |
| | Bulo barde | 43 | 95,403 | 0 | 0.0 | 45 |
| | Jowhar | 558 | 291,189 | 2 | 0.4 | 192 |
| Jubaland | Kismayo | 2,330 | 139,585 | 15 | 0.6 | 1669 |
| South West | Afgoye | 153 | 263,633 | 0 | 0.0 | 58 |
| | Brava | 14 | 111,433 | 0 | 0.0 | 13 |
| | Kurtunwarey | 31 | 211,924 | 4 | 12.9 | 15 |
| | Merka | 96 | 511,031 | 0 | 0.0 | 19 |
| Total | | 7,501 | 4,143,963 | 46 | 0.6 | 181 |

* Case fatality rate >1% has been highlighted as rec





Published by World Health Organization (WHO), Country Office, Mogadishu, Somalia

For Correspondence: Tel: +252616695096: Email address: emacosomwr@who.int: URL: http://www.emro.who.int/countries/som/index.html