WHO SUMMARY OF KEY INDICATORS - SYRIA*

August 2019





Trauma

38,533

Trauma cases supported**



Immunization (coverage rate)









Mental Health

15,336

Mental health and psychosocial support interventions provided by NGOs

536

Health facilities and community centres providing MHPSS services

Attacks



Attack

Attacks



U

Health workers killed or injured

- * The data in this infographic are for WHO's hub in Damascus only
- ** Based on public hospital received support from WHO
- *** Other undefined hospitals are supported indirectly throughout MoH and MoHE at central level



Nutrition

25

Stabilization centres are treating patients with severe acute malnutrition (SAM) with medical complications

138

Patients with SAM with medical complications receiving treatment

821

Nutrition surveillance centres

78,130

Children under 5 screened

IMCI (Integrated Management of Childhood Illness):

156

Working health centers in IMCI

34,160

IMCI services

New borne care at home (NCH):

47

Health villages working in NCH

944

Home visits

25

Referred mothers and new born to specialized care

Neonatal resuscitation (NR):

35

Hospitals working in NR

6,529
New born

284

Referred new born to specialized care



Primary Health Care

13 (DoH)

Public PHC facilities/DoH received medical equipment and supplies directly by WHO



Health Information

134

ield visits

(assessments, supervision, monitoring and evaluation)



Secondary Health Care

20

Hospitals supported directly by WHO with medical equipment and supplies***



EWARS

1,300 Sentinel sites



82%

Sentinel sites submitting weekly surveillance reports



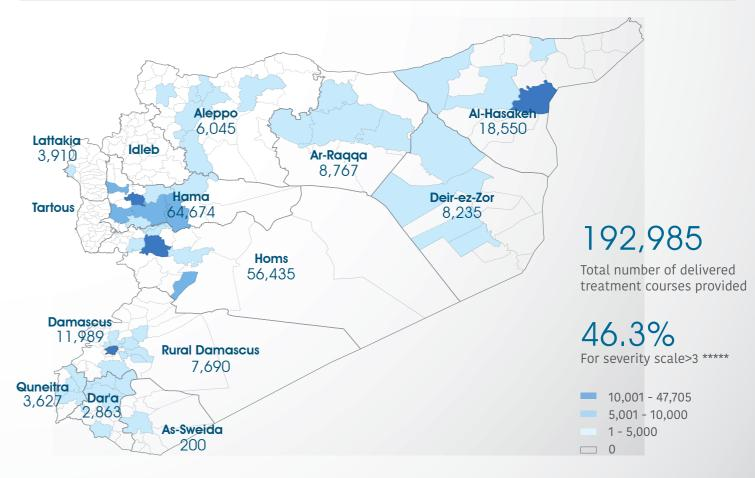
93%
Alerts inves

Alerts investigated and responded to in a timely manner

Top 5 reported morbidities

- 1. influenza-like illnesses
- 2. Acute Diarrhoea
- 3. Leishmaniasis
- 4. Lice5. Typhoid

Number of treatment courses provided at sub-district level



***** Data source: Severity scale July 2019

HeRAMS

Functionality status 0.2% (3) 23% (26) 31.1% (563) ,81 51% (57) 46.7% (847) Public Health Public Fully Functioning Hospitals Centres Partially Functioning Non-Functioning No Report

Operations Support and Logistic



Total deliveries across the country including IA convoy

5

Total number of regular deliveries across the country including IA convoy

38.33

Total weight (tons) of regular deliveries across the country including IA convoy

National NGO coordination



19 National NGOs as implementing partners



82,547 PHC outpatient consultations provided by WHO partners



8 Supported PHC centres by WHO implementing partners

24

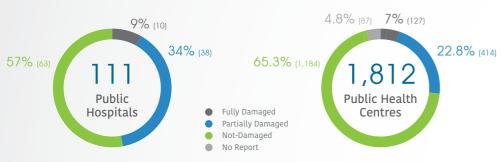
rolled out



62,266 Treatment courses

provided by national NGOs

Level of damage



Consultations

Public Hospitals 717,932

HIS

Polio

Trauma **EWARS**

Health care providers trained

50

50

99

100

Total of healthcare

providers trained

Public PHC centres

■ 182*

200

174

1,038,586

303

300

250

350

Total regular deliveries across the country

5

Total number of regular deliveries

130,719

Total number of treatment courses delivered

Total weight (tons) of supplies delivered



8 Equipment

Non-medical supplies (WASH, Nutriton, and others)

ALL regular deliveries



Inter-agency convoys



Total number of IA convoys



Total number of treatment courses delivered

Total weight (tons) of supplies delivered

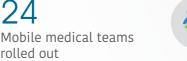
Medicines

Kits

Equipment

Non-medical supplies (WASH, Nutriton, and others)

All deliveries under IA convoys



Patients referred for specialized treatment



Static medical points supported



202 Trauma cases supported by WHO partners



8 IDP camps/ settlements covered

by WHO partners



People with disabilities assisted by WHO partners



WASH

Points tested for drinking water quality

 Drinking water reported points tested and found to be of sub-standard quality

IDP camps



Uncontrolled sources



* Trainees on MHPSS topics : Number of non-specialized community workers and health care providers who received MHPSS training

150