

Trauma



1,537
Supported trauma cases*

Immunization



80% (3,181) DPT3 coverage rate



55% (2,196) Measles 2 coverage rate



62% (2,469) Polio 3 coverage rate

Primary Health Care



3 (DoH) Public PHC facilities/DoH

received medical equipment and supplies directly by WHO



95,964
Public PHC consultations

Health Information



13
Field visits (assessments, supervision, monitoring and evaluation)

Secondary Health Care



10

Hospitals supported with medical equipment and supplies directly by WHO**

Mental Health



1,593

Mental health and psychosocial support interventions provided by NGOs



13

Health facilities and community centers providing MHPSS services



0

mhGAP trainees***

EWARS



237

Sentinel sites



68%

Sentinel sites submitting weekly surveillance reports



92%

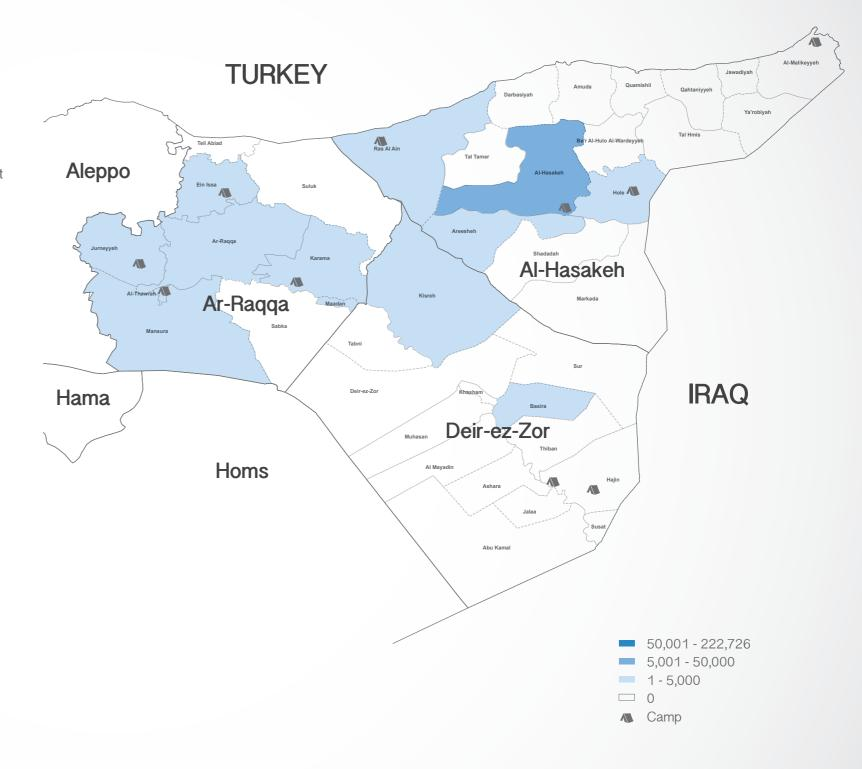
Alerts investigated and responded to timely manner



Top 5 reported morbidities

- 1. Influenza like illnesses
- 2. Acute Diarrhea
- 3. Leishmaniasis
- 4. Scabies
- 5. Acute Jaundice Syndrome

Number of treatment courses provided at sub-district level

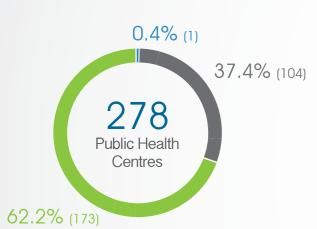


^{*} Based on public hospital received support from WHO

HeRAMS Functionality Status

31% (5) 13% (2) 16 Public Hospitals 56% (9)

- Fully FunctioningPartially FunctioningNon-Functioning
- No Report



Attacks



Attacks



U

Health workers killed or injured

National NGO coordination



8

National NGOs as implementing partners



1

Supported PHC centers by WHO implementing partners



10

Rolled out mobile medical teams



5

Supported static medical points



13

IDPs camps/settlements covered by WHO partners



17,521

PHC outpatient consultations provided by WHO partners



14,34

Treatment courses provided by national NGOs



294

Referral cases



211

Trauma cases supported by WHO partners



8

People with disabilities assisted by WHO partners

WASH



0

Points tested for drinking water quality (from IDPs camps)



0

Drinking water reported points tested and found to be of sub-standard quality (from IDPs camps)



0

Points tested for drinking water quality (from uncontrolled sources)



0

Drinking water reported points tested and found to be of sub-standard quality (from uncontrolled sources)

Nutrition



4

Stabilization Centers for treatment of complicated SAM



17

Cases for treatment of complicated SAM



35

Nutrition surveillance centers



3,697

Children screened under 5

Operations Support and Logistic



42,727

Treatment courses provided



27

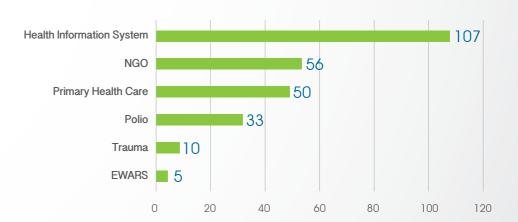
Completed dispatches



26

Weight (tons) of completed dispatches

Healthcare providers trained



Total of healthcare providers trained

261