

Trauma



21,653
Supported trauma cases*

Immunization



69% (30,317) DPT3 coverage rate



80% (34,785) Measles 2 coverage rate



76% (33,032) Polio 3 coverage rate

Primary Health Care



4 (DoH)

Public PHC facilities/DoH received medical equipment and supplies directly by WHO



1,007,184
Public PHC consultations

Health Information



Field visits (assessments, supervision, monitoring and evaluation)

Secondary Health Care



7

Hospitals supported with medical equipment and supplies directly by WHO**

Mental Health



4,806

Mental health and psychosocial support interventions provided***



397

Health facilities and community centers providing MHPSS services



9% (118 out of 1358) mhGAP trainees****

EWARS



1,183
Sentinel sites



75%

Sentinel sites submitting weekly surveillance reports

Decrease of completeness were due to main server issues



48%

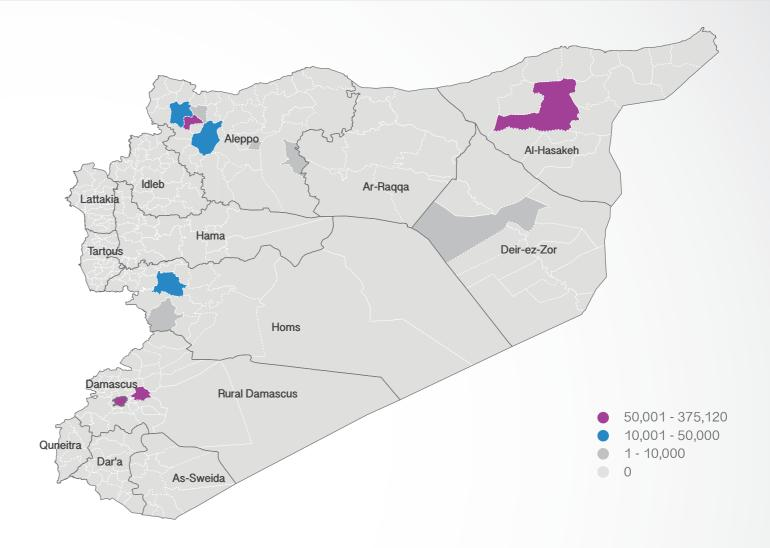
Alerts investigated and responded to timely manner Decrease of timeliness were due to main server issues



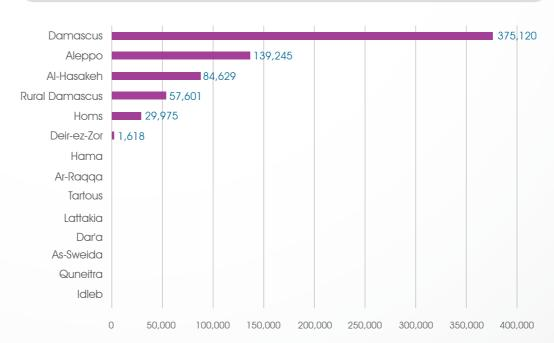
Top 5 reported morbidities

- 1. Influenza like illnesses
- 2. Acute Diarrhea
- 3. Leishmaniasis
- 4. Lice
- 5 Scabios


Number of treatment courses provided at sub-district level



Treatment courses provided



Funding



Contributing donors: OCHA, DFID, ECHO and 4 Japan

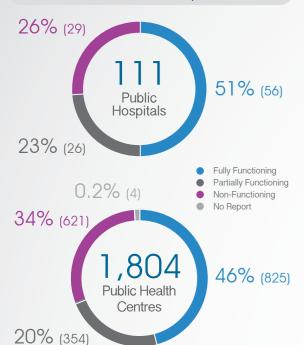
- ***** This figures are cumulative numbers since January 2018
 - (\$873,395) Programme monitoring and reporting (PMR) and Programme Support Cost (PSC) are out of received amount.

^{*} Based on public hospital received support from WHO

^{**} Other undefined hospitals are supported indirectly throughout MoH and MoHE at central level

World Health Organization

HERAMS Functionality Status



WASH



43

Points tested for drinking water quality (from IDPs camps)



5

Drinking water reported points tested and found to be of sub-standard quality (from IDPs camps)



99

Points tested for drinking water quality (from uncontrolled sources)



95

Drinking water reported points tested and found to be of sub-standard quality (from uncontrolled sources)

Attacks



8 Attacks



2

Health workers killed or injured

National NGO coordination



8

National NGOs as implementing partners



15

Supported PHC centers by WHO implementing partners



25

Rolled out mobile medical teams



5

Supported static medical points



15

IDPs camps/settlements covered by WHO partners



75,285

PHC outpatient consultations provided by WHO partners



31,721

Treatment courses provided by national NGOs



1,908
Referral cases



80

Trauma cases supported by WHO partners



139

People with disabilities assisted by WHO partners

Operations Support and Logistic



688,188

Treatment courses provided across the country



51

Completed dispatches across the country



66.9

Weight (tons) of completed dispatches across the country

		Planed	Delivered	Fully Removed
	IA Convoys	26 IA convoys planned to reach the besieged locations	3 IA convoys that reached besieged locations	
	Medicines	30 Weight of medicines planned for delivery under IA convoys	7.10 Weight of medicines delivered under IA convoys	15.9 Weight of medicines fully removed from IA convoys
•	Health kits	40 Weight of health kits planned for delivery under IA convoys	6.45 Weight of health kits (tons) delivered under IA convoys	5.5 Weight of health kits (tons) fully removed from IA convoys
× ×	Medical equipment	20 Weight of medical equipment (tons) planned for delivery under IA convoys	O.10 Weight of medical equipment (tons) delivered under IA convoys	1.8 Weight of medical equipment (tons) fully removed from IA convoys
	Shipments	90 Weight of shipments (medicines, kits, equipment) planned to be delivered under IA convoys	14 Weight of shipments (medicines, kits, equipment) delivered under IA convoys	23 Weight of shipments (medicines, kits, equipment) fully removed from IA convoys
	Medical treatments	884,271 Number of medical treatments planned to be delivered under IA convoys	98,360 Number of medical treatments delivered under IA convoys	132,575 Number of medical treatmens fully removed from IA convoys

Nutrition



17

Stabilization Centers for treatment of complicated SAM



66

Cases for treatment of complicated SAM



714

Nutrition surveillance centers



93,474

Children screened under 5

Healthcare providers trained



Total of healthcare providers trained

1,190

* Number of trainees on MHPSS topics: Number of non-specialized community workers and health care providers received trainings on MHPSS

The boundaries and names shown and the designations used on this map do not imply the expression of any opinion whatsoever on the part of the World Health Organization concerning the legal status of any country, territory, city or area or of its authorities, or concerning the delimitation of its frontiers or boundaries. Dotted and dashed lines on maps represent approximate border lines for which there may not yet be full agreement.

Data source: WHO programs, 4Ws Map production: Health Information Management Unit, Country office, Syrian Arab Republic World Health Organization
© WHO 2018. All rights reserved.