

Trauma



23,094
Supported trauma cases*

Immunization



56% (24,473) DPT3 coverage rate



56% (24,611) Measles 2 coverage rate



55% (23,877) Polio 3 coverage rate

Primary Health Care



3 (DoH)
Public PHC facilities/DoH
received medical equipment
and supplies directly by WHO



1,054,138
Public PHC consultations

Health Information



87
Field visits (assessments, supervision, monitoring and evaluation)

Secondary Health Care



10

Hospitals supported with medical equipment and supplies directly by WHO**

Mental Health



27,685

Mental health and psychosocial support interventions provided by NGOs



423

Health facilities and community centers providing MHPSS services



5% (95 out of 1,638) mhGAP trainees***

EWARS



1,270
Sentinel sites



81%

Sentinel sites submitting weekly surveillance reports



92%

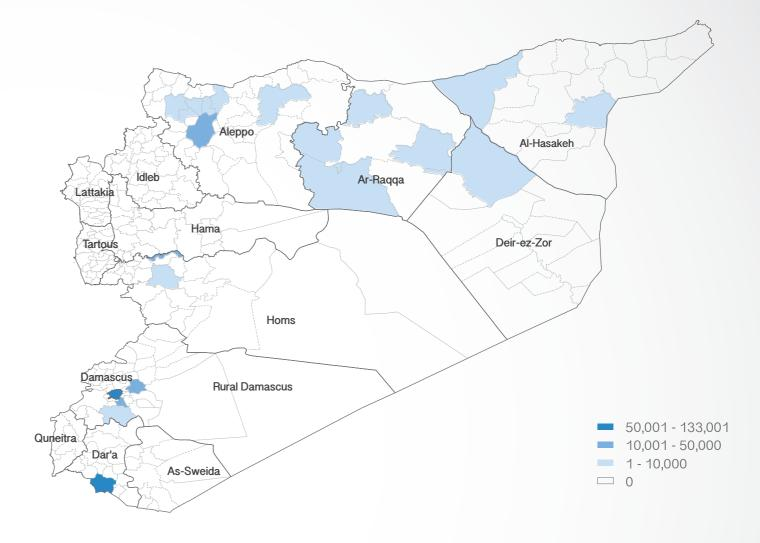
Alerts investigated and responded to timely manner



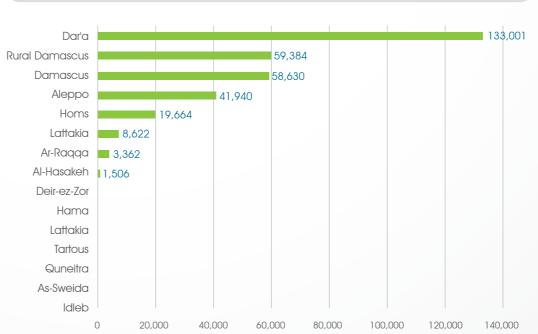
Top 5 reported morbidities

- 1. Influenza like illnesses
- 2. Acute Diarrhea
- 3. Leishmaniasis
- 4. Chicken Pox
- 5. Lice


Number of treatment courses provided at sub-district level



Treatment courses provided



Funding



"Contributing donors: OCHA, DFID, ECHO, SIDA , Norway and Japan"

***** - This figures are cumulative numbers since January 2018

 (1,538,809\$) Programme monitoring and reporting (PMR) and Programme Support Cost (PSC) are out of received amount.

^{*} Based on public hospital received support from WHO

HeRAMS Functionality Status



 Partially Functioning Non-Functioning 0.2% (3) No Report

45.9% (829)



WASH



Points tested for drinking water quality (from IDPs camps)



Drinking water reported points tested and found to be of sub-standard quality (from IDPs camps)



Points tested for drinking water quality (from uncontrolled sources)



Drinking water reported points tested and found to be of sub-standard quality (from uncontrolled sources)

Attacks



Attacks



Health workers killed or injured

National NGO coordination



15

National NGOs as implementing



Supported PHC centers by WHO implementing partners



36

Rolled out mobile medical teams



3

Supported static medical points



IDPs camps/settlements covered by WHO partners



104,677

PHC outpatient consultations provided by WHO partners



60,190

Treatment courses provided by national NGOs



,619

Referral cases



539

Trauma cases supported by WHO partners



People with disabilities assisted by WHO partners

Operations Support and Logistic



326,109

Treatment courses provided across the country



28

Completed dispatches across the country



122.34

Weight (tons) of completed dispatches across the country

			Planed	Delivered	Fully Removed
	₽ ₽	IA Convoys	20 IA convoys planned to reach the besieged locations	3 IA convoys that reached besieged locations	
		Medicines	23 Weight of medicines planned for delivery under IA convoys	5.49 Weight of medicines delivered under IA convoys	O Weight of medicines fully removed from IA convoys
	•	Health kits	30 Weight of health kits planned for delivery under IA convoys	11.23 Weight of health kits (tons) delivered under IA convoys	O Weight of health kits (tons) fully removed from IA convoys
	<u>∞</u> ≤°	Medical equipment	13 Weight of medical equipment (tons) planned for delivery under IA convoys	11.10 Weight of medical equipment (tons) delivered under IA convoys	O Weight of medical equipment (tons) fully removed from IA convoys
		Shipments	66 Weight of shipments (medicines, kits, equipment) planned to be delivered under IA convoys	27.83 Weight of shipments (medicines, kits, equipment) delivered under IA convoys	O Weight of shipments (medicines, kits, equipment) fully removed from IA convoys
		Medical treatments	680,000 Number of medical treatments planned	66,832 Number of medical treatments	O Number of medical treatmens fully

Nutrition



9

Stabilization Centers for treatment of complicated SAM

to be delivered under IA convoys



80

Cases for treatment of complicated SAM



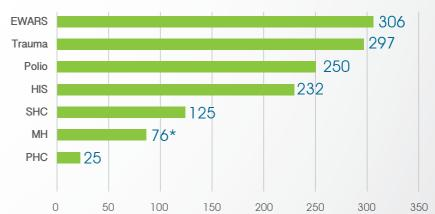
Nutrition surveillance centers



Children screened under 5

Healthcare providers trained

delivered under IA convoys



Total of healthcare providers trained

removed from IA convoys

^{*} Number of trainees on MHPSS topics: Number of non-specialized community workers and health care providers received trainings on MHPSS