

Trauma



5,249
Supported trauma cases*

Immunization



91% (10,915) DPT3 coverage rate



91% (10,913) Measles 2 coverage rate



87% (10,398) Polio 3 coverage rate

Primary Health Care



2 (DoH) Public PHC fac

Public PHC facilities/DoH received medical equipment and supplies directly by WHO



264,781
Public PHC consultations

Health Information



76
Field visits (assessments, supervision, monitoring and evaluation)

Secondary Health Care



9

Hospitals supported with medical equipment and supplies directly by WHO**

Mental Health



7,793

Mental health and psychosocial support interventions provided by NGOs



0

Mental health and psychosocial support interventions provided by MoH



13

Health facilities and community centers providing MHPSS services



0

mhGAP trainees***

EWARS



218 Sentinel sites



72%

Sentinel sites submitting weekly surveillance reports



90%

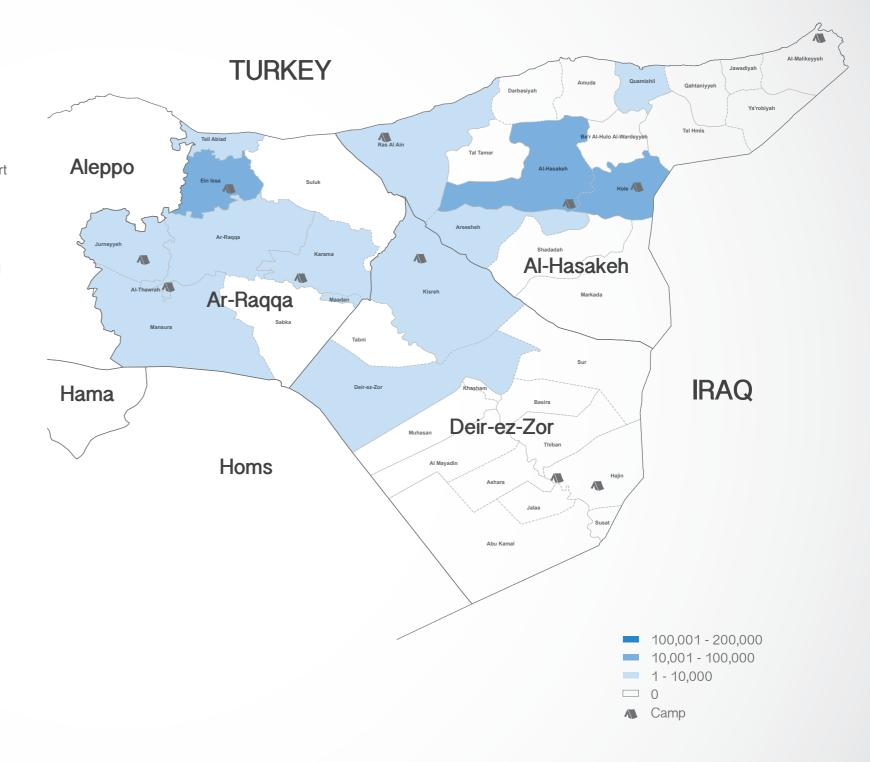
Alerts investigated and responded to timely manner



Top 5 reported morbidities

- 1. Acute Diarrhea
- 2. Influenza like illnesses
- 3. Typhoid
- 4. Acute Jaundice Syndrome
- 5 Brucellos

Number of treatment courses provided at sub-district level

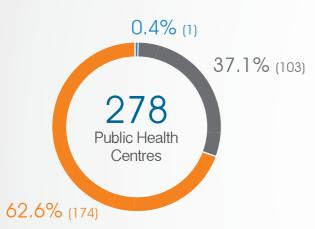


^{*} Based on public hospital received support from WHO

HeRAMS Functionality Status

31% (5) 13% (2) 16 Public Hospitals 56% (9)

- Fully FunctioningPartially FunctioningNon-Functioning
- No Report



Attacks



O Attacks



U

Health workers killed or injured

National NGO coordination



6

National NGOs as implementing partners



2

Supported PHC centers by WHO implementing partners



8

Rolled out mobile medical teams



6

Supported static medical points



IDPs camps/settlements covered by WHO partners



44,185

PHC outpatient consultations provided by WHO partners



44,397

Treatment courses provided by national NGOs



1,112

Referral cases



792

Trauma cases supported by WHO partners



0

People with disabilities assisted by WHO partners

WASH



C

Points tested for drinking water quality (from IDPs camps)



0

Drinking water reported points tested and found to be of sub-standard quality (from IDPs camps)



0

Points tested for drinking water quality (from uncontrolled sources)



0

Drinking water reported points tested and found to be of sub-standard quality (from uncontrolled sources)

Operations Support and Logistic



58,607

Treatment courses provided



21

Completed dispatches



5.38

Weight (tons) of completed dispatches

Nutrition



3
Stabilization Centers for treatment of complicated SAM



18

Cases for treatment of complicated SAM



50

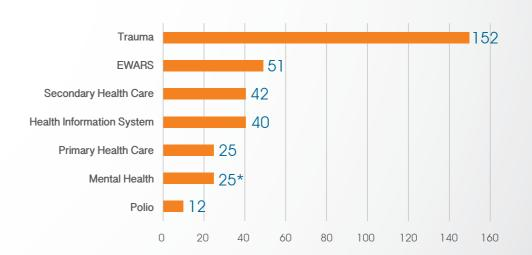
Nutrition surveillance centers



16,420

Children screened under 5

Healthcare providers trained



Total of healthcare providers trained

347

* Number of trainees on MHPSS topics: Number of non-specialized community workers and health care providers received trainings on MHPSS