

Trauma



74,433
Supported trauma cases*

Immunization



63% (130,948) DPT3 coverage rate



71% (130,933) Measles 2 coverage rate



69% (130,383) Polio 3 coverage rate

Primary Health Care



13 (DoH)
Public PHC facilities/DoH
received medical equipment
and supplies directly by WHO



3,162,414
Public PHC consultations

Health Information



297
Field visits (assessments, supervision, monitoring and evaluation)

Secondary Health Care



20

Hospitals supported with medical equipment and supplies directly by WHO**

Mental Health



39,274

Mental health and psychosocial support interventions provided by NGOs



32,431

Mental health and psychosocial support interventions provided by MoH



423

Health facilities and community centers providing MHPSS services



20% (326 out of 1,638) mhGAP trainees***

EWARS



1,27C Sentinel sites



81%

Sentinel sites submitting weekly surveillance reports



89%

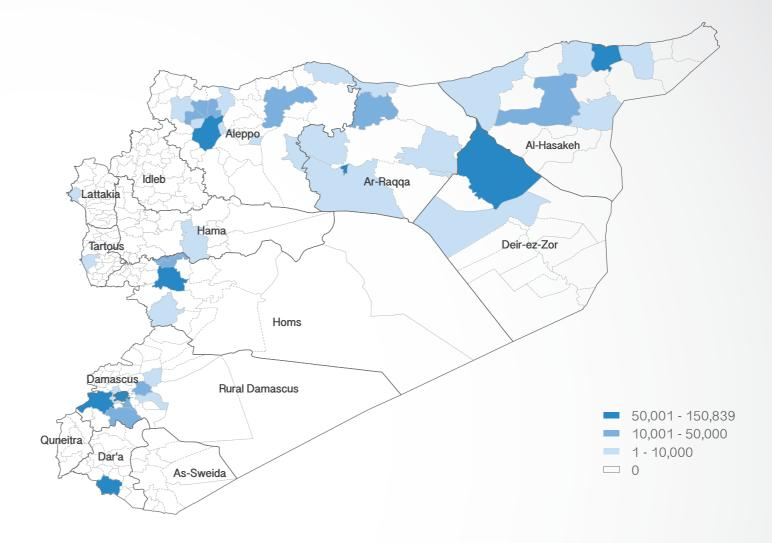
Alerts investigated and responded to timely manner



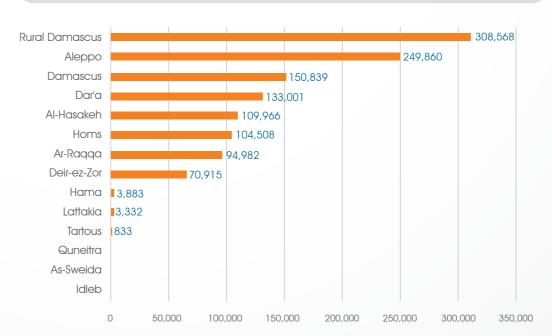
Top 5 reported morbidities

- 1. Influenza like illnesses
- 2. Acute Diarrhea
- 3. Leishmaniasis
- 4. Lice
- 5. Chickenpox


Number of treatment courses provided at sub-district level



Treatment courses provided



Funding



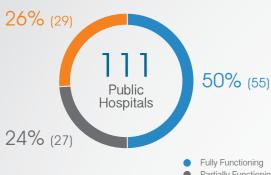
"Contributing donors: OCHA, DFID, ECHO, SIDA , Norway and Japan"

- **** This figures are cumulative numbers since January 2018
 - (1,538,809\$) Programme monitoring and reporting (PMR) and Programme Support Cost (PSC) are out of

^{*} Based on public hospital received support from WHO

^{**} Other undefined hospitals are supported indirectly throughout MoH and MoHE at central level

HeRAMS Functionality Status



 Partially Functioning Non-Functioning 0.2% (3) No Report

34.6% (625 ,806 45.9% (829) Public Health Centres 19.3% (349)

WASH



Points tested for drinking water quality (from IDPs camps)



Drinking water reported points tested and found to be of sub-standard quality (from IDPs camps)



396

Points tested for drinking water quality (from uncontrolled sources)



351

Drinking water reported points tested and found to be of sub-standard quality (from uncontrolled sources)

Attacks



Attacks



Health workers killed or injured

National NGO coordination



15

National NGOs as implementing



Supported PHC centers by WHO implementing partners



Rolled out mobile medical teams



3

Supported static medical points



IDPs camps/settlements covered by WHO partners



360,066

PHC outpatient consultations provided by WHO partners



218,597

Treatment courses provided by national NGOs



Referral cases



Trauma cases supported by WHO partners



People with disabilities assisted by WHO partners

Operations Support and Logistic



,230,687

Treatment courses provided across the country



178

Completed dispatches across the country



309

Weight (tons) of completed dispatches across the country

	Planed	Delivered	Fully Removed
IA Convoys	66 IA convoys planned to reach the besieged locations	5 IA convoys that reached besieged locations	
Medicines	76 Weight of medicines (tons) planned for delivery under IA convoys	7.75 Weight of medicines (tons) delivered under IA convoys	O.1 Weight of medicines (tons) fully removed from IA convoys
Health kits	100 Weight of health kits (tons) planned for delivery under IA convoys	12.31 Weight of health kits (tons) delivered under IA convoys	O Weight of health kits (tons) fully removed from IA convoys
Medical equipment	46 Weight of medical equipment (tons) planned for delivery under IA convoys	11.52 Weight of medical equipment (tons) delivered under IA convoys	0.3 Weight of medical equipment (tons) fully removed from IA convoys
Shipments	222 Weight of shipments (medicines, kits, equipment) (tons) planned to be delivered under IA convoys	31.58 Weight of shipments (medicines, kits, equipment) (tons) delivered under IA convoys	0.41 Weight of shipments (medicines, kits, equipment) (tons) fully removed from IA convoys
Medical treatments	2,244,271 Number of medical treatments planned to be delivered under IA convoys	83,474 Number of medical treatments delivered under IA convoys	873 Number of medical treatmens fully removed from IA convoys

Nutrition



Stabilization Centers for treatment of complicated SAM



Cases for treatment of complicated SAM

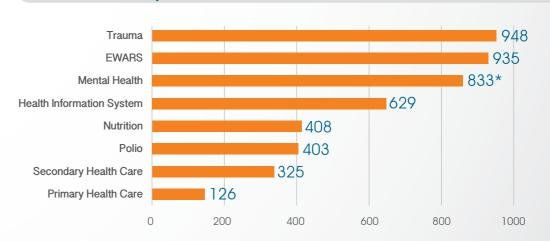


Nutrition surveillance centers



213,341 Children screened under 5

Healthcare providers trained



Total of healthcare providers trained

^{*} Number of trainees on MHPSS topics: Number of non-specialized community workers and health care providers received trainings on MHPSS