

#### Trauma



168,560 Supported trauma cases\*

## **Immunization**



65% (169,626) DPT3 coverage rate



72% (188,928) Measles 2 coverage rate



70% (182,618) Polio 3 coverage rate

## **Primary Health Care**



13 (DoH)
Public PHC facilities/DoH
received medical equipment
and supplies directly by WHO



6,132,851
Public PHC consultations

## **Health Information**



553
Field visits (assessments, supervision, monitoring and evaluation)

#### Secondary Health Care



44

Hospitals supported with medical equipment and supplies directly by WHO\*\*

## **Mental Health**



50,310

Mental health and psychosocial support interventions provided by NGOs



77,344

Mental health and psychosocial support interventions provided by MoH



423

Health facilities and community centers providing MHPSS services



39% (639 out of 1,638) mhGAP trainees\*\*\*

## **EWARS**



1,270 Sentinel sites



76%

Sentinel sites submitting weekly surveillance reports



89%

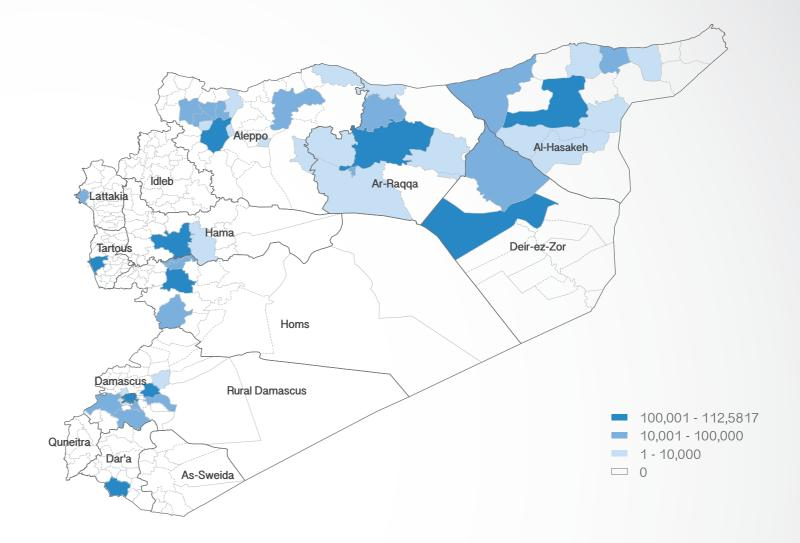
Alerts investigated and responded to timely manner



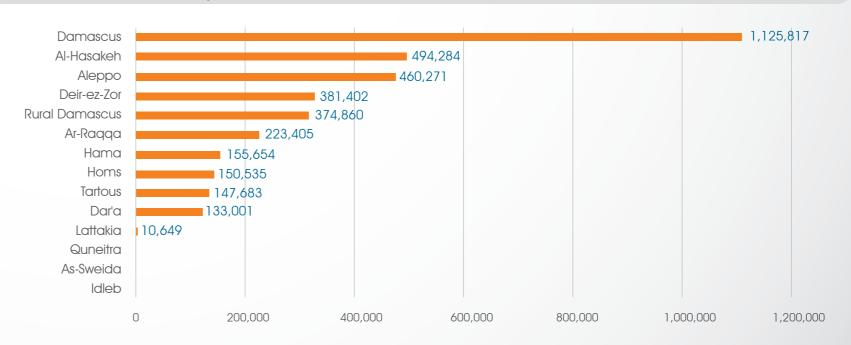
Top 5 reported morbidities

- 1. Influenza like illnesses
- 2. Acute Diarrhea
- 3. Leishmaniasis
- 4. Lice
- Chickenpox

## Number of treatment courses provided at sub-district level



## Treatment courses provided



<sup>\*</sup> Based on public hospital received support from WHO

<sup>\*\*</sup> Other undefined hospitals are supported indirectly throughout MoH and MoHE at central level

## **HeRAMS** Functionality Status



 Partially Functioning Non-Functioning 0.2% (3) No Report



**WASH** 



43

Points tested for drinking water quality (from IDPs camps)



Drinking water reported points tested and found to be of sub-standard quality (from IDPs camps)



Points tested for drinking water quality (from uncontrolled sources)



Drinking water reported points tested and found to be of sub-standard quality (from uncontrolled sources)

#### **Attacks**



Attacks



Health workers killed or injured

#### National NGO coordination



15

National NGOs as implementing



Supported PHC centers by WHO implementing partners



Rolled out mobile medical teams



3

Supported static medical points



28

IDPs camps/settlements covered by WHO partners



541,649

PHC outpatient consultations provided by WHO partners



326,980

Treatment courses provided by national NGOs



8,947 Referral cases



Trauma cases supported by WHO partners



People with disabilities assisted by WHO partners

## Operations Support and Logistic



3,657,552

Treatment courses provided across the country



356

Completed dispatches across the country



513

Weight (tons) of completed dispatches across the country

		Planed	Delivered	Fully Removed
	IA Convoys	144 IA convoys planned to reach the besieged locations	9 IA convoys that reached besieged locations	
	Medicines	190 Weight of medicines (tons) planned for delivery under IA convoys	15.59 Weight of medicines (tons) delivered under IA convoys	16.0 Weight of medicines (tons) fully removed from IA convoys
•	Health kits	264 Weight of health kits (tons) planned for delivery under IA convoys	19.94 Weight of health kits (tons) delivered under IA convoys	5.5 Weight of health kits (tons) fully removed from IA convoys
×.	Medical equipment	122 Weight of medical equipment (tons) planned for delivery under IA convoys	11.65 Weight of medical equipment (tons) delivered under IA convoys	2.1 Weight of medical equipment (tons) fully removed from IA convoys
	Shipments	576 Weight of shipments (medicines, kits, equipment) (tons) planned to be delivered under IA convoys	47.18 Weight of shipments (medicines, kits, equipment) (tons) delivered under IA convoys	23.52 Weight of shipments (medicines, kits, equipment) (tons) fully removed from IA convoys
	Medical treatments	5,082,556  Number of medical treatments planned to be delivered under IA convoys	190,383  Number of medical treatments delivered under IA convoys	134,898 Number of medical treatmens fully removed from IA convoys

## **Nutrition**



Stabilization Centers for treatment of complicated SAM



376 Cases for treatment of complicated SAM

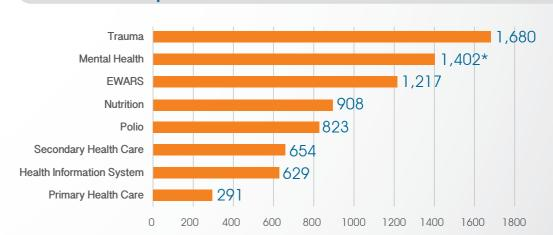


Nutrition surveillance centers



444,459 Children screened under 5

# Healthcare providers trained



Total of healthcare providers trained

7,454

<sup>\*</sup> Number of trainees on MHPSS topics: Number of non-specialized community workers and health care providers received trainings on MHPSS