

#### Trauma



5,865
Supported trauma cases\*

### **Immunization**



76% (3,011) DPT3 coverage rate



90% (3,573) Measles 2 coverage rate



86% (3,424) Polio 3 coverage rate

# **Primary Health Care**



2 (DoH)
Public PHC facilities/DoH
received medical equipment
and supplies directly by WHO



77,127
Public PHC consultations

# **Health Information**



Field visits (assessments, supervision, monitoring and evaluation)

### Secondary Health Care



3

Hospitals supported with medical equipment and supplies directly by WHO\*\*

#### **Mental Health**



1,941

Mental health and psychosocial support interventions provided\*\*\*



12

Health facilities and community centers providing MHPSS services



0

mhGAP trainees\*\*\*

#### **EWARS**



185 Sentinel sites



37%

Sentinel sites submitting weekly surveillance reports



57%

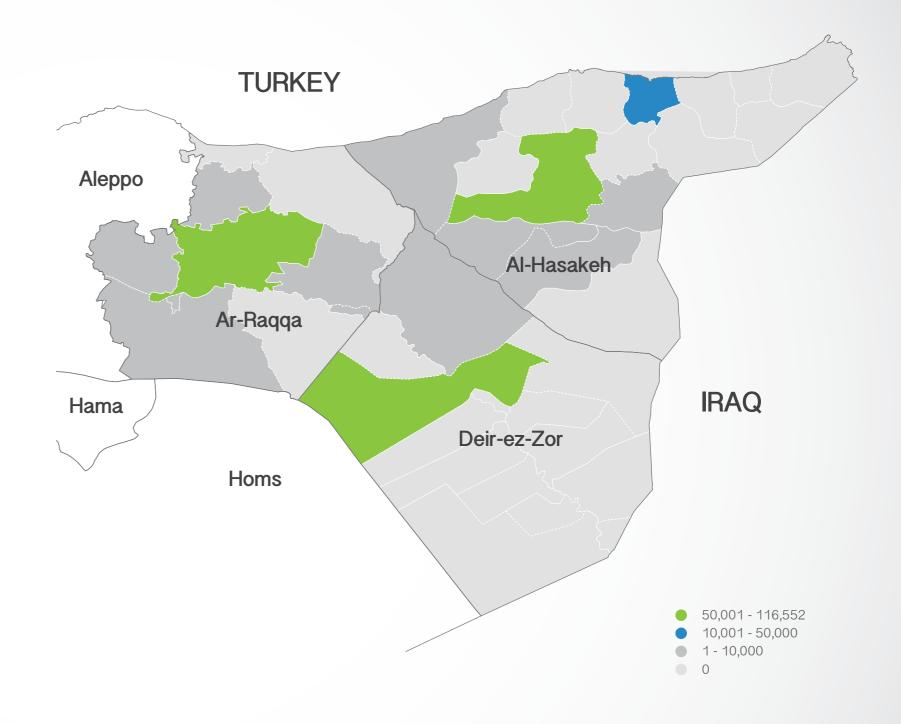
Alerts investigated and responded to timely manner



Top 5 reported morbidities

- 1. Influenza like illnesses
- 2. Acute Diarrhea
- 3. Leishmaniasis
- 4. Acute Jaundice Syndrome
- 5. Severe Acute Respiratory Infection

### Number of treatment courses provided at sub-district level

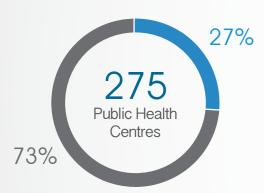


# World Health Organization

#### **HeRAMS** Functionality Status



Fully FunctioningPartially FunctioningNon-FunctioningNo Report



#### **Attacks**



O Attacks



U

Health workers killed or injured

#### National NGO coordination



4

National NGOs as implementing partners



3

Supported PHC centers by WHO implementing partners



6

Rolled out mobile medical teams



6

Supported static medical points



11

IDPs camps/settlements covered by WHO partners



37,503

PHC outpatient consultations provided by WHO partners



34,321

Treatment courses provided by national NGOs



555

Referral cases



3,122

Trauma cases supported by WHO partners



People with disabilities assisted by WHO partners

## **Operations Support and Logistic**



375,602
Treatment courses provided



Completed dispatches



22 Weight (tons) of completed

dispatches

# Funding



### **Nutrition**



1

Stabilization Centers for treatment of complicated SAM



5

Cases for treatment of complicated SAM



10

Nutrition surveillance centers



1,461

Children screened under 5

### **WASH**



)

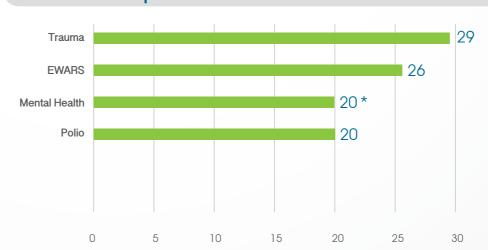
Points tested for drinking water quality



0

Drinking water reported points tested and found to be of sub-standard quality

## Healthcare providers trained



Total of healthcare providers trained

95

\* Number of trainees on MHPSS topics: Number of non-specialized community workers and health care providers received trainings on MHPSS

The boundaries and names shown and the designations used on this map do not imply the expression of any opinion whatsoever on the part of the World Health Organization concerning the legal status of any country, territory, city or area or of its authorities, or concerning the delimitation of its frontiers or boundaries. Dotted and dashed lines on maps represent approximate border lines for which there may not yet be full agreement.

Data source: WHO programs, 4Ws Map production: Health Information Management Unit, Country office, Syrian Arab Republic World Health Organization
© WHO 2018. All rights reserved.