

#### **EWARS Weekly Bulletin**

Week No. 02: (06 to 12 January 2019)



Syria: The PH&CCD Directorates-MOH & WHO

## **Highlights:**

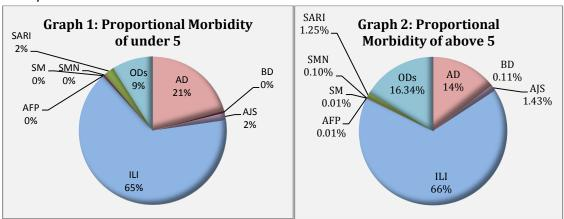
- 6 case of acute paralysis flaccid reported this week from Damascus (2), Rural Damascus (1), Tartous (1), Homs (1) and Swaidaa (1).
- Leishmaniasis increase in Deir Ezzor continues in this week with 1,665 reported cases.

# Completeness Timeliness of Reporting

- The overall completeness of reporting was 80 %; (1032 out of total 1295 EWARS sentinel sites). 14 governorates have reported this week.
- Timeliness of reporting was 89%.

#### The Morbidity Cases

- Out of a total of 222,196 consultations, 35,911 EWARS notifiable cases were reported; of which 23,735 cases were influenza like illness (66%), 6,016 cases were acute diarrhoea (17%), 536 were acute jaundice syndrome, 588 were severe acute respiratory infection, 27 were suspected measles, 91 were bloody diarrhoea, 64 were suspected meningitis, and 6 case of acute flaccid paralysis.
- ❖ Graphs 1 and 2 below show the proportional morbidity among < 5 and ≥ 5 year age groups respectively.</p>

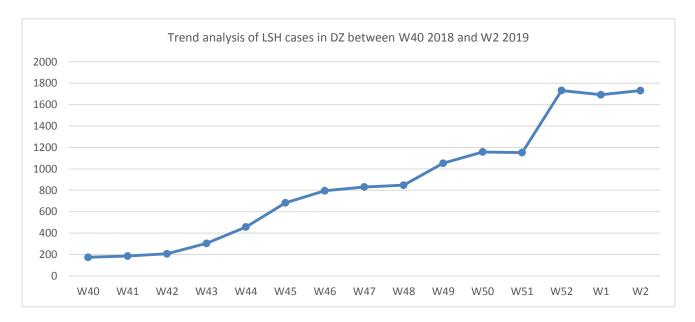


Acute diarrhoea constitutes (21%) among < 5 and (14%) among  $\ge 5$ , while influenza-like illness constitutes (65%) of the cases among < 5 and (66%) of the cases among  $\ge 5$  years old.

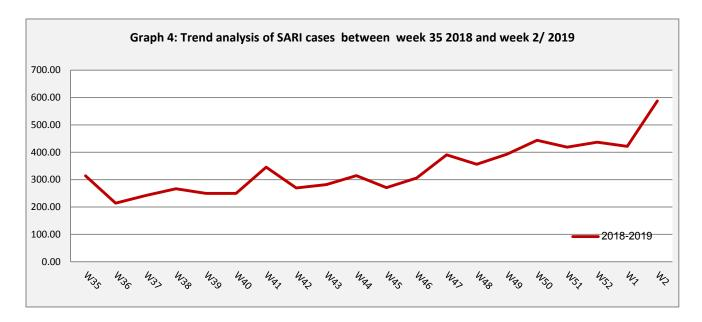
- \$51% of the cases were distributed among males. 61% of the cases were distributed among ≥5 age group.
- In total 4,174 cases were reported as "other diseases". The most important diseases reported within this group were; 2,674 cases of leishmaniasis (mostly from Deir Ezzor, Aleppo and Hassakeh), 147 cases of brucellosis, 174 cases of typhoid, 22 cases of tuberculosis, 56 pertussis, and 56 mumps.

EWARS week: 02-2019 Page 1of 4

Graph 3: the below graph shows the trend analysis of suspected Leishmaniasis cases reported through EWARS in Deir Ezzor. The graph shows significant increase in cases since week 43.



Graph 4: shows the trend analysis of Acute Sever Respiratory Infections cases reported between week 43 of 2018 and week 1 of 2019. The graph shows a slight increase in the reported cases. The increase is still in line with seasonality increase of Sever Respiratory Infections.



EWARS week: 02-2019 Page 2of 4

Table 1 shows comparison between reported cases in week-01 and week-02 2019.

Table 1: Comparison between reported cases for week 1 and week 2, 2019.

Disease	Week 1	Week 2					
AD	5,906	6,016					
BD	81	91					
AWD	0	0					
AJS	456	536					
ILI	18,871	23,735					
AFP	1	12					
SM	23	27					
SMN	41	64					
SARI	419	588					
TYF	185	174					
PER	67	56					
LSH	2292	2674					
BRU	105	147					
ТВ	7	22					
SCA	501	498					
LIC	486	598					
СНР	183	185					
MUM	52	56					
Others	296	438					
Total	29972	35917					

## The Response

# Leishmaniasis cases in Deir Ezzor

The number of confirmed Leishmaniasis cases in Deir Ezzor rose from 1620 in 2017 and reached to 10,709 in 2018. This increase has been reported mainly during the fourth quarter from the newly accessible areas in the rural of Deir Ezzor. In response to Leishmaniasis outbreak in Deir Ezzor; an assessment mission will be carried out between 27 and 31 January. The aim of the mission is conduct a rapid assessment for the needs to implement proper control measures of the outbreak.

**Acute flaccid paralysis:** Stool sample were collected from AFP cases and sent to the reference lab in Damascus. Laboratory tests of all AFP cases in 2018 showed negative result for polio.

EWARS week: 02-2019 Page 3of 4

Table-2: Distribution of cases per age group, and by Governorate-week-2, 2019:

Code	age group	Idleb	Hassaka	Raqqa	Sweida	Qunaitra	Lattakia	Aleppo	Hama	Homs	Daraa	Damascus	DierEzor	Rural Damascus	Tartous	Grand Total	
AD	< 5	399	278	156	14	55	323	387	118	105	60	261	469	149	101	2,875	6,016
	≥ 5	363	178	106	33	59	370	334	85	96	74	432	634	197	180	3,141	
BD	< 5	0	9	24	0	0	0	0	0	1	4	1	28	0	0	67	91
	≥ 5	0	10	7	0	0	0	0	0	0	1	6	0	0	0	24	
AWD	< 5	0	0	0	0	0	0	0	0	0	0	0	0	0	0	0	0
	≥ 5	0	0	0	0	0	0	0	0	0	0	0	0	0	0	0	
AJS	< 5	18	1	79	1	3	3	13	6	9	17	8	62	2	0	222	536
АјЗ	≥ 5	17	23	57	5	21	10	28	47	19	35	22	16	11	3	314	
ILI	< 5	618	497	85	85	287	1,543	1,809	530	304	379	508	1,173	674	612	9,104	23,735
	≥ 5	484	739	108	191	464	2,385	2,731	222	377	722	1,082	1,754	1,141	2,231	14,631	
AFP	< 5	0	0	0	1	0	0	0	0	1	0	1	0	0	0	3	6
	≥ 5	0	0	0	0	0	0	0	0	0	0	1	0	1	1	3	
SM	< 5	0	0	7	0	0	0	3	1	0	0	3	10	1	0	25	27
	≥ 5	0	0	0	0	0	1	0	0	0	0	0	0	1	0	2	
SMN	< 5	0	0	10	1	0	0	1	5	0	0	1	24	0	1	43	64
SM	≥ 5	2	0	8	1	0	0	1	5	1	1	2	0	0	0	21	
SARI	< 5	0	30	19	3	0	5	4	146	0	0	33	66	0	8	314	588
	≥ 5	0	12	24	18	0	23	7	48	0	0	85	31	0	26	274	
Others	< 5	48	312	58	4	6	19	177	23	24	9	31	516	22	2	1,251	4,848
	≥ 5	246	374	65	5	16	132	475	138	64	43	36	1,881	107	15	3,597	
Total Su	ım of < 5	1,083	1,127	438	109	351	1,893	2,394	829	444	469	847	2,348	848	724	13,904	35,911
Total Su	ım of ≥5	1,112	1,336	375	253	560	2,921	3,576	545	557	876	1,666	4,316	1,458	2,456	22,007	
To	otal	2,195	2,463	813	362	911	4,814	5,970	1,374	1,001	1,345	2,513	6,664	2,306	3,180	35,	911

EWARS week: 02-2019 Page 4of 4