

Trauma



8,897
Supported trauma cases*

Immunization**



58% (11,754) DPT3 coverage rate



63% (12,706) Measles 2 coverage rate



60% (12,098) Polio 3 coverage rate

Primary Health Care



5 (DoH)
Public PHC fac

Public PHC facilities/DoH received medical equipment and supplies directly by WHO



231,380
Public PHC consultations

Health Information

evaluation)



51
Field visits (assessments, supervision, monitoring and

Secondary Health Care



6

Hospitals supported with medical equipment and supplies directly by WHO***

Mental Health



3,385

Mental health and psychosocial support interventions provided****



444

Mental health and psychosocial support interventions provided*****



12

Health facilities and community centers providing MHPSS services



0

mhGAP trainees*****

EWARS



171 Sentinel sites



50% (1,101)

Sentinel sites submitting weekly surveillance reports



39% (426)

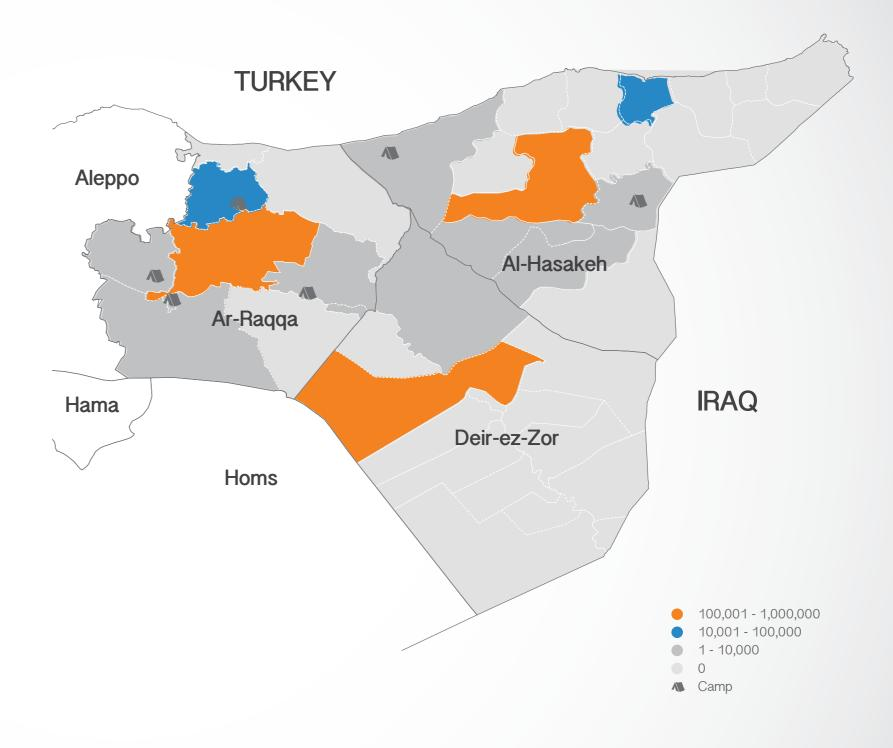
Alerts investigated and responded to timely manner



Top 5 reported morbidities

- 1. Influenza like illnesses
- 2. Acute Diarrhea
- 3. Acute Jaundice Syndrome
- 4. Leishmaniasis
- Suspected Measles

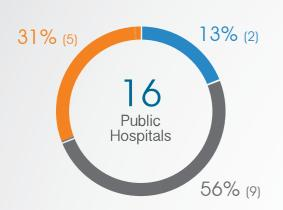
Number of treatment courses provided at sub-district level



^{*} Based on public hospital received support from WHO

World Health Organization

HeRAMS Functionality Status



- Fully FunctioningPartially FunctioningNon-FunctioningNo Report
- 27% (73)

 275

 Public Health
 Centres

Attacks



O Attacks



U

Health workers killed or injured

National NGO coordination



4

National NGOs as implementing partners



3

Supported PHC centers by WHO implementing partners



6

Rolled out mobile medical teams



6

Supported static medical points



1.

IDPs camps/settlements covered by WHO partners



64,234

PHC outpatient consultations provided by WHO partners



57,556

Treatment courses provided by national NGOs



947

Referral cases



3,174

Trauma cases supported by WHO partners



6

People with disabilities assisted by WHO partners

WASH



43

Points tested for drinking water quality (from IDPs camps)



5

Drinking water reported points tested and found to be of sub-standard quality (from IDPs camps)



0

Points tested for drinking water quality (from uncontrolled sources)



0

Drinking water reported points tested and found to be of sub-standard quality (from uncontrolled sources)

Operations Support and Logistic



823,226

Treatment courses provided



30

Completed dispatches



53

Weight (tons) of completed dispatches

Nutrition



1

Stabilization Centers for treatment of complicated SAM



7

Cases for treatment of complicated SAM



2

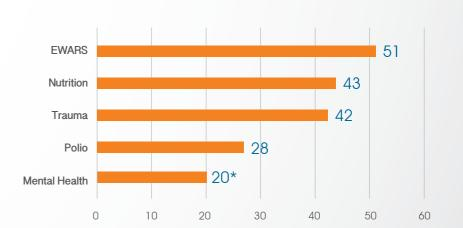
Nutrition surveillance centers



4,445

Children screened under 5

Healthcare providers trained



Total of healthcare providers trained

184

* Number of trainees on MHPSS topics: Number of non-specialized community workers and health care providers received trainings on MHPSS