

CHOLERA SITUATION IN SOMALIA October 2018

Highlights

- In October 2018, a total of 102 suspected cholera cases and 1 related death was reported from Banadir region.
- Since December 2017, a total of 6 485 suspected cholera cases including 43 related deaths (CFR: 0.66 %) has been reported from five regions. The districts with the highest cumulative number of cases are Kismayo (2 305), Hodan (596) and Jowhar (558).
- The number of reported cases during month of October showed a remarkable decrease as compared to the previous month (144). The highest number of cases were reported during the month of May (1471) and during following months a declining trend observed in the reported cases.
- A total of 296 stool specimen were collected form 6 Cholera Treatment Centers (CTCs), from January to October 2018, out of which 87 have been confirmed for Vibrio cholerae, serotype Ogawa.

01 out of 18 regions Case fatality reported suspected cholera rate (CFR) 0.98% cases in October 2018 in October 2018 Cholera cases by regions in Somalia, December 2017 to October 2018 Cumulative Cases Cumulative Deaths CFR(%) 3000 1.60 1.40 2500 1.20 2000 1.00 🚆 fatality 08.0 1500 0.60 🖏 1000 0.40 500 0.20 0 0.00

Hiran

Regions

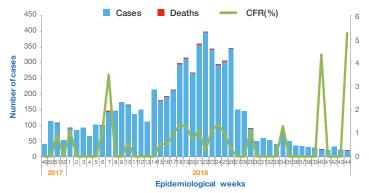
Middle

Shahelle

Lower

Shabelle

Cholera cases in Somalia, December- 2017 to October – 2018



Cholera cases and deaths reported during December 2017 to October 2018

Cumulative

cases*

7

454

490

172

51

31

596

124

47

468

13

8

124

120

60

522

41

2305

558

133

14

27

120

6485

Districts

Abdilaziz

Darkenlev

Daynile HamarJabja

Hamrweyn

Heliwa

Hodan

Howlwadag

Karaan

Madina

Shibis

Shingani

Waberi

Wardigley

Yaqshid

Beletweyn

Bulo Burti

Kismayo

Jowhar

Afgoye

Brava

Kurtunwarev

Merka

Cumulative

Deaths*

0

1

q

2

0

0

2

1

2

0

٥

2

1

٥

1

0

15

2

0

0

4

0

CFR (%)

0

0.22

1.84

1.16

0

0

0.34

0.81

2.13

0.43

0

0

1.61

0.83

0

0.19

0

0.65


0.36

0

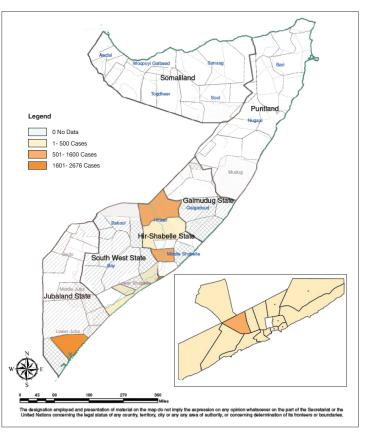
0

14.81

0



Distribution of cholera cases in Somalia, January - October 2018



* Case fatality rate more than 1% is highlighted

Total

Region

Banadir

Hiran

Lower jubba

Middle Shabelle

Lower Shabelle

(%)

* Cumulative number of cases and deaths are from December-2017 to October- 2018

WHO-EM/CSR/193/E

Bnadi

Lower

Jubba

5

Published by the World Health Organization (WHO), Eastern Mediterranean Regional Office (EMRO), Cairo, Egypt For Correspondence: Tel +20-2-22765604. Fax + 20-2-2765456. E-mail: emrophspoutbreak@who.int