

CHOLERA SITUATION IN SOMALIA September 2018

%

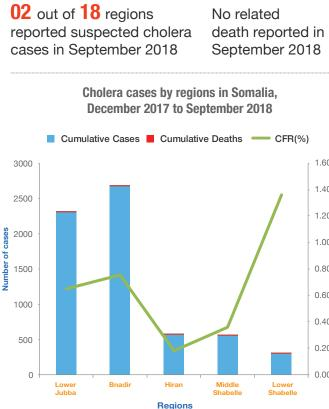
ate

ality Ra

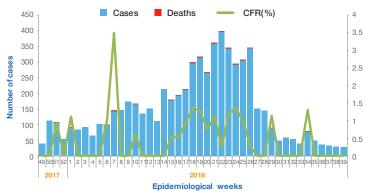
Case

Highlights

- In September 2018, a total of 144 suspected cholera cases and no related death was reported from Banadir and Lower Jubba regions.
- Since December 2017, a total of 6 383 suspected cholera cases including 42 related deaths (CFR: 0.66 %) has been reported from five regions. The districts with the highest cumulative number of cases are Kismayo (2 305), Hodan (577) and Jowhar (558).
- The number of reported cases during month of September showed a remarkable decrease as compared to the previous month (244). The highest number of cases were reported during the month of May (1471) and during following months a declining trend observed in the reported cases.
- A total of 278 stool specimen were collected form 6 Cholera Treatment Centers (CTCs), from January to September 2018, out of which 85 have been confirmed for *Vibrio Cholerae*, serotype Ogawa.



Cholera cases in Somalia, December- 2017 to September – 2018

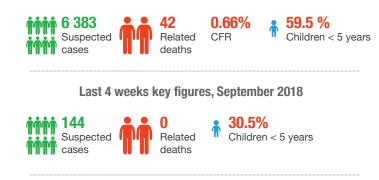


Cholera cases and deaths reported during December 2017 to September 2018

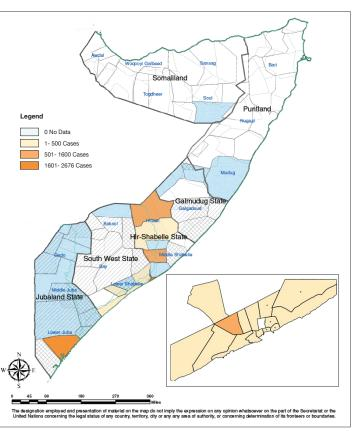
Darkenley 434 1 0.23 Daynile 471 8 1.70 HamarJabja 165 2 1.21 Hamrveyn 50 0 0
Darkenley 434 1 0.23 Daynile 471 8 1.70 HamarJabja 165 2 1.21 Hamrweyn 50 0 0
Darkenley 434 1 0.23 Daynile 471 8 1.70 HamarJabja 165 2 1.21 Hamrweyn 50 0 0
Daynile 471 8 1.70 HamarJabja 165 2 1.21 Hamrweyn 50 0 0
Hamrweyn 50 0 0
3
Heliwa 27 0 0
Hodan 577 2 0.35
CFR(%) Banadir Howlwadag 117 1 0.85
Karaan 46 1 2.17
1.60 Madina 450 2 0.44
5 1.40 Shibis 13 0 0
Shingani 8 0 0
1.20 Waberi 121 2 1.65
8 Wardigley 118 1 0.85
S Wardigley 118 1 0.85 1.00 Image: Comparison of the second s
Beletweyn 522 1 0.19
0.80 Hiran Bulo Burti 41 0 0
0.60 Univer jubba Kismayo 2305 15 0.65
Middle Shabelle Jowhar 558 2 0.36
0.40 Afgoye 133 0 0
Lower Shabelle Brava 14 0 0
0.20 Kurtunwarey 27 4 14.81
0.00 Merka 120 0 0
ower Total 6383 42 0.66
* Case fatality rate more than 1% is highlighted

* Cumulative number of cases and deaths are from December-2017 to September- 2018

Cumulative key figures, December 2017- September 2018



Distribution of cholera cases in Somalia, January - September 2018



Published by the World Health Organization (WHO), Eastern Mediterranean Regional Office (EMRO), Cairo, Egypt For Correspondence: Tel +20-2-22765604, Fax + 20-2-2765456, E-mail: emrophspoutbreak@who.int

WHO-EM/CSR/190/E