CHOLERA SITUATION IN YEMEN

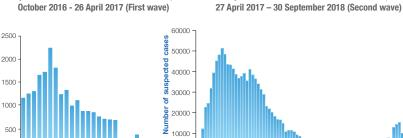
September 2018

Highlights

- In September 2018, the Ministry of Public Health and Population of Yemen reported a total 55 045 suspected cholera cases including 105 related deaths (case fatality rate: 0.19%), from 20 governorates.
- The cumulative number of suspected cholera cases reported in Yemen since October 2016 is 1 243 479 including 2 653 related deaths with a case fatality rate of 0.21%. The country experienced a second wave of this outbreak from 27 April 2017. As of 30 September 2018, total number of reported cases of suspected cholera is 1 217 652 including 2 524 related deaths with a case fatality rate of 0.21%, was reported during the second wave.
- Since 27 April 2017, a total of 10 053 stool specimens tested. Out of these. 2 985 have been laboratory confirmed for Vibrio Cholerae.
- The 5 governorates with the highest cumulative attack rates per 10 000 are Amran (1060.80), Al Mahwit (982.19), Al Dhale'e (652.71), Sana'a (641.39) and Dahamar (600.47). The national attack rate is 432.58 per 10 000. The Governorate with high numbers of deaths are Hajjah (453), lbb (344), Al Hudaydah (316) and Taizz (202).

Epidemic curve of cholera cases in Yemen. October 2016 - 26 April 2017 (First wave)

Epi weeks



Cumulative key figures, October 2016 - September 2018 Epidemic curve of cholera cases in Yemen.





0.21% **CFR**







Last 4 weeks key figures, September 2018



55 045 Suspected cases

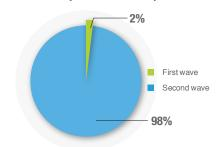


Related

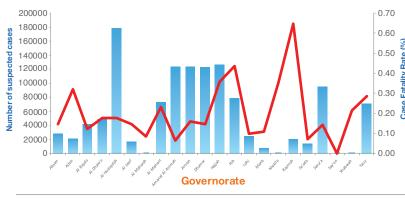
0.19% CFR

Distribution of suspected cholera cases in Yemen,

Cholera cases reported in Yemen by epidemic wave, October 2016 – September 2018 (n= 1 243 479)



Cholera cases and Case fatality rates by governorate in Yemen, 27 April 2017 - 30 September 2018 (second wave)



Cholera cases and deaths reported during the second wave by governorate, 27 April 2017 – 30 September 2018

2017

2018

Epi weeks

Governorate	Cases	Deaths	CFR (%)	Cumulative attack rate (per 10 000)
Abyan	28306	41	0.14	490.33
Aden	21545	69	0.32	229.29
Al Bayda	41533	51	0.12	542.85
Al Dhale'e	48492	86	0.18	652.71
Al Hudaydah	178503	316	0.18	544.46
Al Jawf	16554	24	0.14	283.38
Al Maharah	1172	1	0.09	77.34
Al Mahwit	72730	169	0.23	982.19
Amanat Al Asimah	123553	78	0.06	426.24
Amran	123828	198	0.16	1060.80
Dhamar	122463	179	0.15	600.47
Hajjah	126358	453	0.36	529.05
Ibb	78858	344	0.44	263.89
Lahj	24690	24	0.10	242.33
Marib	7328	8	0.11	201.44
Moklla	568	2	0.35	12.71
Raymah	20129	130	0.65	327.44
Sa'ada	13782	10	0.07	147.15
Sana'a	95211	136	0.14	641.39
Say'on	24	0	-	0.63
Shabwah	1400	3	0.21	22.91
Taizz	70625	202	0.29	233.21
Total	1 217 652	2 524	0.21	432.58

January 2017 – September 2018

