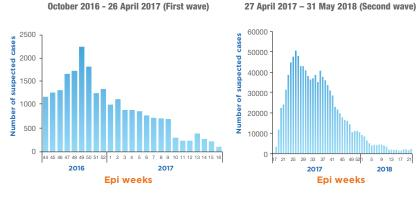


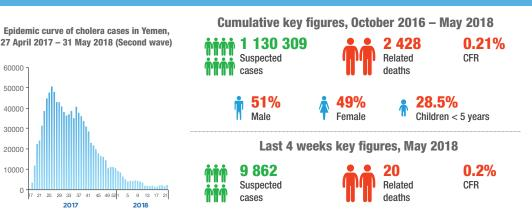
CHOLERA SITUATION IN YEMEN May 2018

Highlights

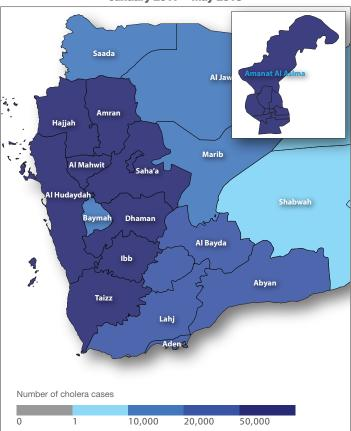
- In May 2018, the Ministry of Public Health and Population of Yemen reported a total 9 862 suspected cholera cases including 20 associated deaths (case fatality rate: 0.2%), from 16 governorates.
- The cumulative number of suspected cholera cases reported in Yemen since October 2016 is 1 130 309 including 2 428 related deaths with a case fatality rate of 0.21%. The country experienced a second wave of this outbreak from 27 April 2017. As of 31 May 2018, total number of reported cases of suspected cholera is 1 104 482 including 2 299 related deaths with a case fatality rate of 0.21%.
- Since 27 April 2017, a total of 3 988 stool specimens tested to date, out of these total 1 119 have been confirmed for *Vibrio Cholerae*.
- The 5 governorates with the highest cumulative attack rates per 10 000 are Amran (920.8), Al Mahwit (897.2), Al Dhale'e (639.3), Sana'a (539.3) and Dahamar (537.7). The national attack rate is 394.6 per 10 000. The Governorate with high numbers of deaths are Al Hajjah (424), Al Hudaydah (285), Ibb (299) and Taizz (190).

Epidemic curve of cholera cases in Yemen, October 2016 - 26 April 2017 (First wave)

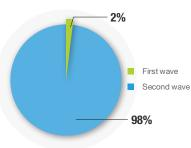




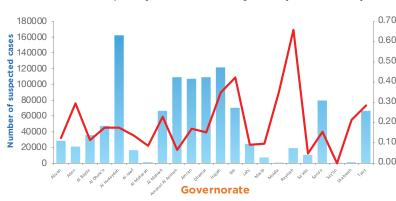
Distribution of suspected cholera cases in Yemen, January 2017 – May 2018



Cholera cases reported in Yemen by epidemic wave, October 2016 – May 2018 (n= 1 130 309)



Cholera cases and Case fatality rates by governorate in Yemen, 27 April 2017 – 31 May 2018 (second wave)



Cholera cases and deaths reported during the second wave by governorate, 27 April 2017 - 31 May 2018

			, ,		-
	Governorate	Cases	Deaths	CFR (%)	Cumulative attack rate (per 10 000)
	Abyan	28243	35	0.12	491.34
	Aden	20995	62	0.30	224.96
	Al Bayda	35320	40	0.11	462.97
	Al Dhale'e	47220	83	0.18	639.36
	Al Hudaydah	162348	285	0.18	497.53
	Al Jawf	16207	22	0.14	278.46
	Al Maharah	1169	1	0.09	77.74
	Al Mahwit	66083	152	0.23	897.20
	Amanat Al Asimah	108938	72	0.07	379.37
	Amran	107253	183	0.17	920.85
	Dhamar	109104	165	0.15	537.72
0	Hajjah	121439	424	0.35	513.28
0	lbb	70553	299	0.42	237.05
8	Lahj	24351	22	0.09	239.90
	Marib	7296	7	0.10	201.67
Fatality Rate	Moklla	568	2	0.35	12.77
	Raymah	18856	124	0.66	308.26
Fat	Sa'ada	10713	5	0.05	116.32
Case 0	Sana'a	79766	123	0.15	539.31
0	Say'on	24	0	-	0.63
0	Shabwah	1399	3	0.21	22.99
0	Taizz	66637	190	0.29	220.88
	Total	1 104 482	2 299	0.21	394.64

Published by the World Health Organization (WHO), Eastern Mediterranean Regional Office (EMRO), Cairo, Egypt For Correspondence: Tel + 20-2-22765273, Fax + 20-2-2765456. E-mail: emrgohspoutbreak@who.int