HeRAMS | September 2016 | Snapshot for Public Hospitals in Syria

1. Completeness of Reporting

The completeness of reporting of public hospitals across Syria remained 100%, where all 98 Ministry of Health (MoH) Hospitals and 14 Ministry of Higher Education (MoHE) hospitals continued to report to HeRAMS in September 2016¹.

2. Functionality Status

N

Functionality of the public hospitals has been assessed at three levels: fully functioning, partially functioning, or not functioning. By the end of September 2016, and out of the **112** assessed public hospitals [MoH & MoHE], **45%** (**50**) were reported fully functioning, **30%** (**34**) hospitals were reported partially functioning (i.e., shortage of staff, equipment, medicines or damage of the building in some cases), while **25%** (**28**) were reported non-functioning [Figure 1]. In comparison to August 2016, functionality status has not been changed.

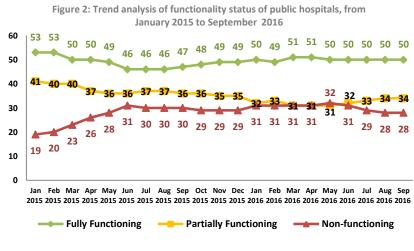
Distribution of public hospitals by functionality status is presented in Map 1, which also potrays the HTR areas².

Map 1: Distribution and Functionality status of the public hospitals, September 2016

TURKEY Al-Hasakeh IRAQ Ar-Ragga 60 53 Deir-ez-Zor 50 Tartous 40 30 LEBANON 20 10 **Rural Damascus** 0

130

Trend analysis of functionality status of public hospitals throughout 2015 and 2016 is presented in Figure 2.



¹ This is to acknowledge that the data provided in this snapshot is a product of joint collaboration between the World Health Organization, Ministry of Health, and Ministry of Higher Education in the Syrian Arab Republic.

Hard to reach area

© WHO 2016. All rights reserved

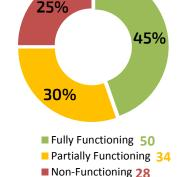
Besieged areas

JORDAN

s-Sweida







² HTR and besieged areas are portrayed based on OCHA map as of June 2016, and other sources

3. Accessibility Status

Accessibility to public hospitals has been assessed at three levels: accessible, hard-to-access, or inaccessible hospital for patients.

By the end of September 2016, 63% (70) hospitals were reported accessible, 16% (18) hard-to-access, and 21% (24) were inaccessible [Figure 3].

4. Level of Damage

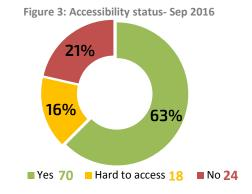
The condition of the hospitals' buildings has been assessed at three levels: fully damaged, partially damaged, and not damaged. By the end of September 2016, 45% (51) hospitals were reported damaged [13% fully damaged and 32% partially damaged], while 55% (61) of public hospitals were reported intact [Figure 4].

In comparison to August 2016, the number of damaged hospitals has slightly icnreased, where National hospital (MoH) in Al-Hasakeh has become partially damaged as a result of security situation in Al-Hasakeh city.

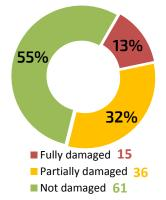
It is essential to cross-analyze the infrastructural damage of the public hospitals in relation to the functionality status (i.e. provision of services). Some hospitals have resiliently continued to provide services regardless of the level of damage of the building and by optimizing intact parts of the building or in a few cases operating from other neighboring facilities. The national figures translate as follows:

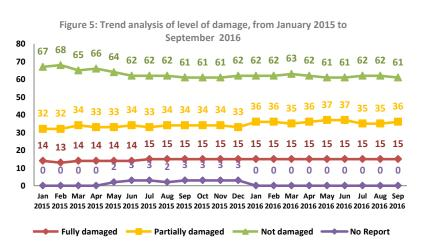
- Out of the <u>36 partially damaged hospitals</u>, 16 hospitals were reported partially functioning and 17 out of service (non-functioning), while three hospitals (Yabroud in Rural Damascus, Ebn Khaldoun Psychiatric hospital in Aleppo, and National hospital in Al-Hasakeh) were reported to be fully functioning providing all services through salvaging medical equipment from the damaged section of the hospital with full staffing capacity.
- Out of the <u>15 fully damaged hospitals</u>, 10 were reported non-functioning while 5 hospitals have opted for innovative ways to continue providing health services to populations in need through partially functioning from other nearby temporary locations and provide health services with limited staff capacity and resources. *More details of the 5 hospitals are available in the HeRAMS database.*
- Then again, hospitals with <u>intact buildings (61 hospitals)</u> does not directly reflect full functionality, only 47 of the 61 intact hospitals are fully functioning, while 13 are partially functioning and one hospital is not functioning all together, due to limited access of patients and health staff to the facilities resulting from the dire security situation as well as critical shortage of supplies.

Trend analysis of the level of damage of the hospitals' buildings between January 2015 and September 2016 is presented in Figure 5.









[©] World Health Organization 2016. All rights reserved. The designations employed and the presentation of the material in this publication do not imply the expression of any opinion whatsoever on the part of the World Health Organization concerning the legal status of any country, territory, city or area or of its authorities, or concerning the delimitation of its frontiers or boundaries. Dotted lines on maps represent approximate border lines for which there may not yet be full agreement. The mention of specific companies or of certain manufacturers' products does not imply that they are endorsed or recommended by the World Health Organization in preference to others of a similar nature that are not mentioned. Errors and omissions excepted, the names of proprietary products are distinguished by initial capital letters. All reasonable precautions have been taken by the World Health Organization to verify the information contained in this publication. However, the published material is being distributed without warranty of any kind, either expressed or implied. The responsibility for the interpretation and use of the material lies with the area. WHO-EM/SYR/038/E